



MOUNTAIN VIEW PUBLIC SAFETY APRIL 11, 2023



TABLE OF CONTENTS

ARCHITECTURAL

A-001	-COVER PAGE
A-002	—PROJECT SUMMARY & SHEET INDEX
A-003	-NEIGHBORHOOD & CONTEXT - REGIONAL ANALYSIS
A-004	-NEIGHBORHOOD & CONTEXT - MICRO ANALYSIS
A-005	-NEIGHBORHOOD & CONTEXT - SOLAR ANALYSIS
A-006	-NEIGHBORHOOD & CONTEXT - SITE ADJACENCIES & SURROU
A-007	-NEIGHBORHOOD & CONTEXT - EXISTING PRECEDENT
A-008	-NEIGHBORHOOD & CONTEXT - EXISTING PRECEDENT
A-009	-NEIGHBORHOOD & CONTEXT - EXISTING PRECEDENT
A-100	-OVERALL SITE PLAN
A-101	-ZONING & PROJECT DATA
A-102	-EXISTING TREE OVERLAY
A-103	-BUILDING GROUND LEVEL FLOOR PLAN
A-104	-BUILDING SECOND LEVEL FLOOR PLAN
A-105	-BUILDING THIRD LEVEL FLOOR PLAN
A-106	—GARAGE FLOOR PLAN
A-200	—FACADE DESIGN - PROCESS & EXPLORATION
A-200A	—FACADE MODULE STUDY #1
A-201	-BUILDING ELEVATIONS - RECOMMENDED FACADE SCHEME
A-201A	-ENLARGED SOUTHERN ALEVATION
A-202	-BUILDING PERSPECTIVE - RECOMMENDED FACADE SCHEME
A-203	-BUILDING PERSPECTIVE - RECOMMENDED FACADE SCHEME
A-204	-BUILDING PERSPECTIVE - RECOMMENDED FACADE SCHEME
A-205	-BUILDING PERSPECTIVE - RECOMMENDED FACADE SCHEME
A-206	—FACADE MODULE STUDY #2
A-207	-BUILDING ELEVATIONS - FACADE SCHEME ALTERNATE OPTION
A-208	-BUILDING PERSPECTIVE - FACADE SCHEME ALTERNATE OPTIC
A-209	-BUILDING PERSPECTIVE - FACADE SCHEME ALTERNATE OPTIC
A-210	-BUILDING PERSPECTIVE - FACADE SCHEME ALTERNATE OPTIC
A-211	-BUILDING PERSPECTIVE - FACADE SCHEME ALTERNATE OPTIC
A-212	-BUILDING FACADE MATERIALS
A-213	—GARAGE DESIGN
A-214	—FEATURE WALL (CONCEPTS)
A-300	-PRELIMINARY BUILDING SECTIONS
A-301	-PRELIMINARY BUILDING SECTIONS

LANDSCAPE

L-001	-LANDSCAPE SITE PLAN
L-002	—LANDSCAPE ROOF DECK SITE PLAN
L-003	-PLAZA ENLARGEMENT - OPTION 1
L-004	-PLAZA ENLARGEMENT - OPTION 2
L-005	-ENLARGED ROOF DECK PLANS
L-006	-LANDSCAPE ELEVATION - RECOMMENDED FACADE SCHEME
L-007	—LANDSCAPE PERSPECTIVE – RECOMMENDED FACADE SCHEME
L-008	—LANDSCAPE PERSPECTIVE – RECOMMENDED FACADE SCHEME
L-009	-LANDSCAPE PERSPECTIVE - FACADE SCHEME ALTERNATE OPTION
L-010	-LANDSCAPE PERSPECTIVE - FACADE SCHEME ALTERNATE OPTION
L-011	-PLANTING PALLETE
L-012	—HARDSCAPE MATERIALS
L-013	—AERIAL PERSPECTIVE – RECOMMENDED FACADE SCHEME
L-014	—AERIAL PERSPECTIVE – RECOMMENDED FACADE SCHEME
L-015	—AERIAL PERSPECTIVE – RECOMMENDED FACADE SCHEME
L-016	—AERIAL PERSPECTIVE – FACADE SCHEME ALTERNATE OPTION A
L-017	—AERIAL PERSPECTIVE – FACADE SCHEME ALTERNATE OPTION A
L-018	—AERIAL PERSPECTIVE – FACADE SCHEME ALTERNATE OPTION A







MOUNTAIN VIEW PUBLIC SAFETY

CITY OF MOUNTAIN VIEW APRIL.11.2023

APRIL.11.2023

UNDINGS

ON A ION A ΓΙΟΝ Α ΓΙΟΝ Α

PTION A PTION A

N A ΝΑ







PACIFIC OCEAN

LEGEND

-

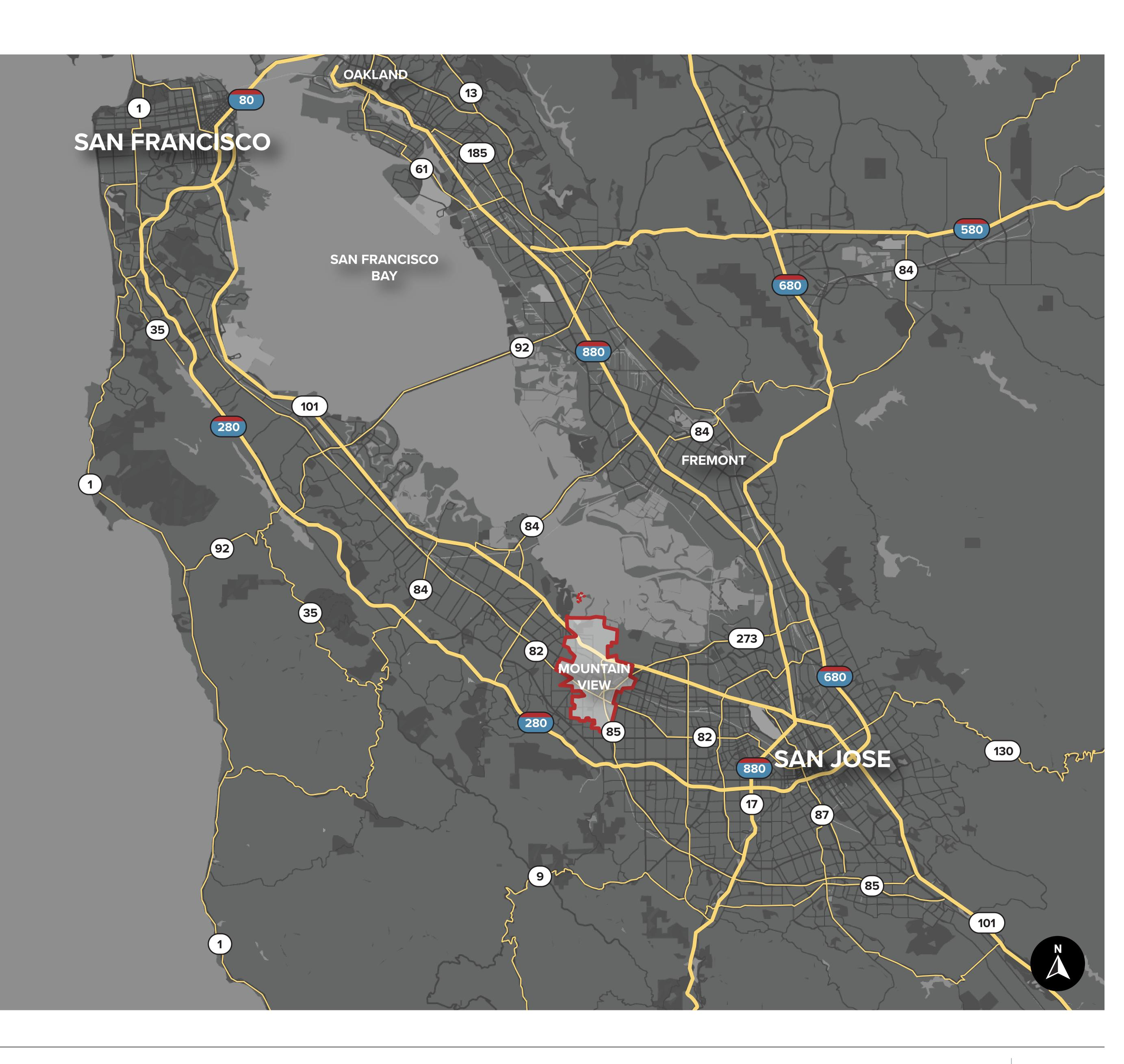
HIGHWAY / STATE ROUTE FREEWAY

• CITY LIMITS

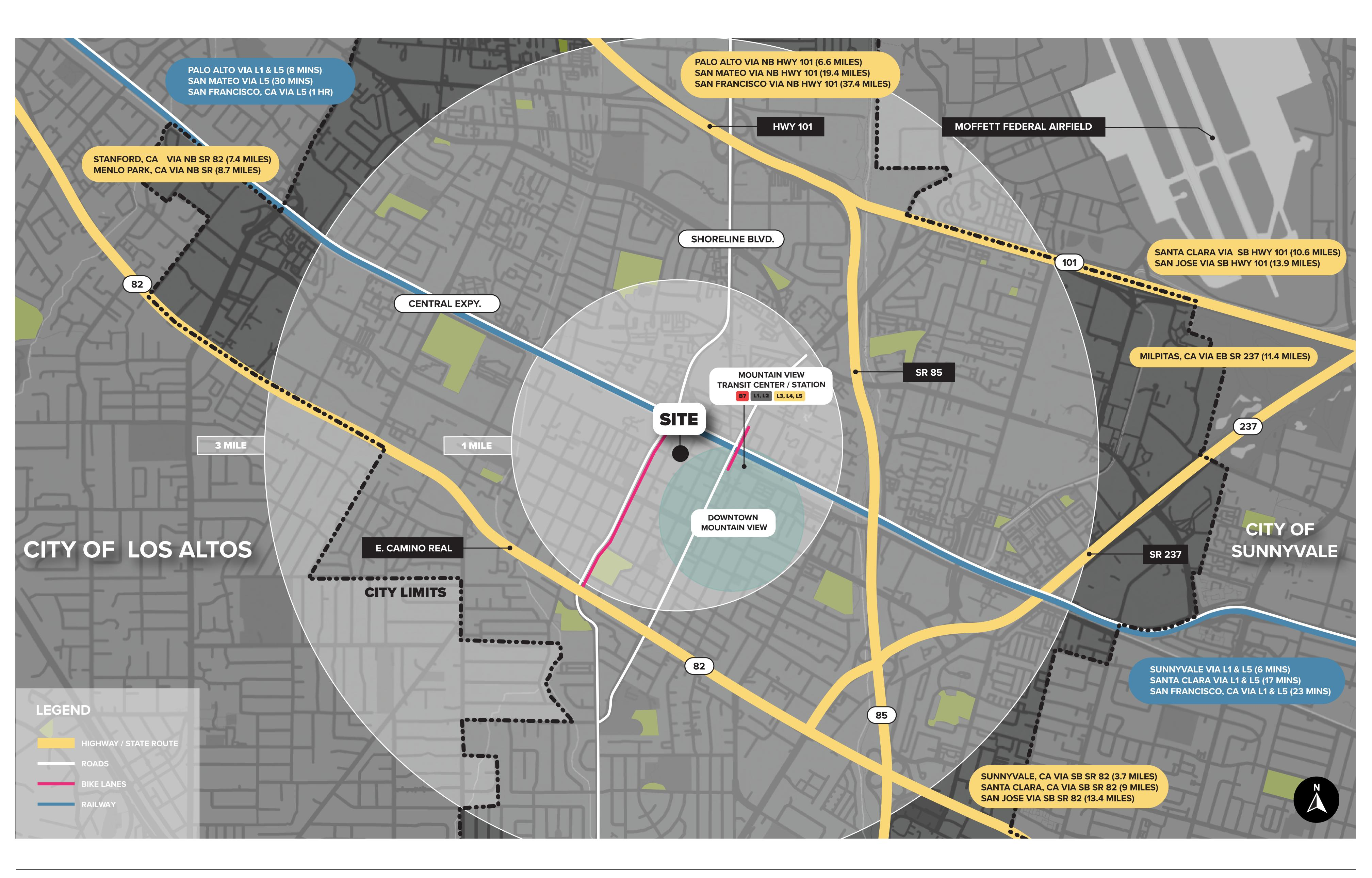




MOUNTAIN VIEW PUBLIC SAFETY





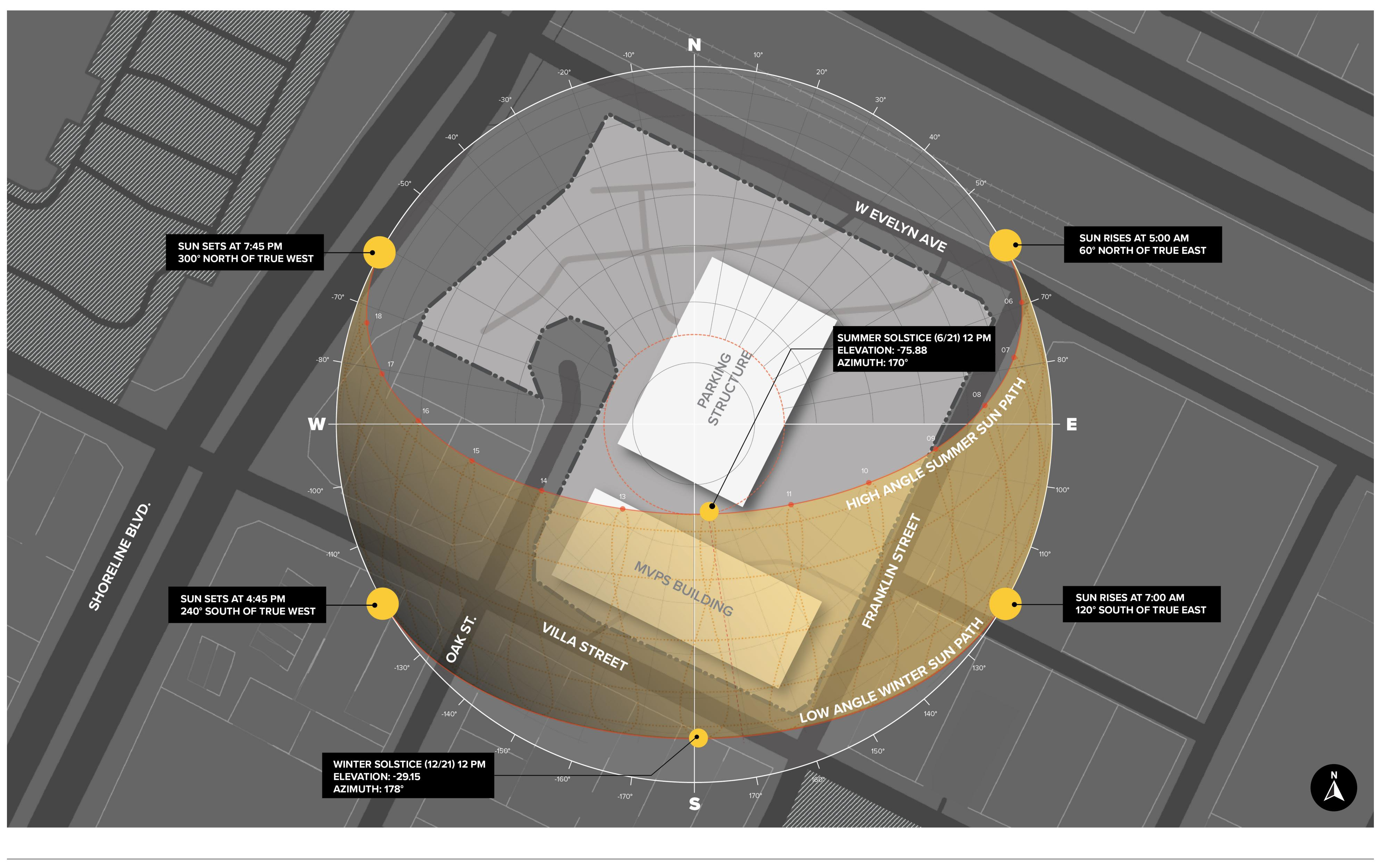


















NEIGHBORHOOD SITE CONTEXT SITE ADJACENCIES & SURROUNDINGS

MOUNTAIN VIEW WHISMAN SCHOOL DISTRICT 1400 MONTECITO AVE, MOUNTAIN VIEW, CA 94043

MOUNTAIN VIEW ACADEMY 360 S SHORELINE BLVD, MOUNTAIN VIEW, CA 94041

MUBUS 970 W DANA ST, MOUNTAIN VIEW, CA 94041

FENWICK & WEST LLP 801 CALIFORNIA ST, MOUNTAIN VIEW, CA 94041

> BANK OF AMERICA FINANCIAL CENTER 444 CASTRO ST, MOUNTAIN VIEW, CA 94041

> > MOUNTAIN VIEW PUBLIC LIBRARY 585 FRANKLIN ST, MOUNTAIN VIEW, CA 94041

MOUNTAIN VIEW CITY CENTER 650 CASTRO ST, MOUNTAIN VIEW, CA 94041

LEGEND

IMILE

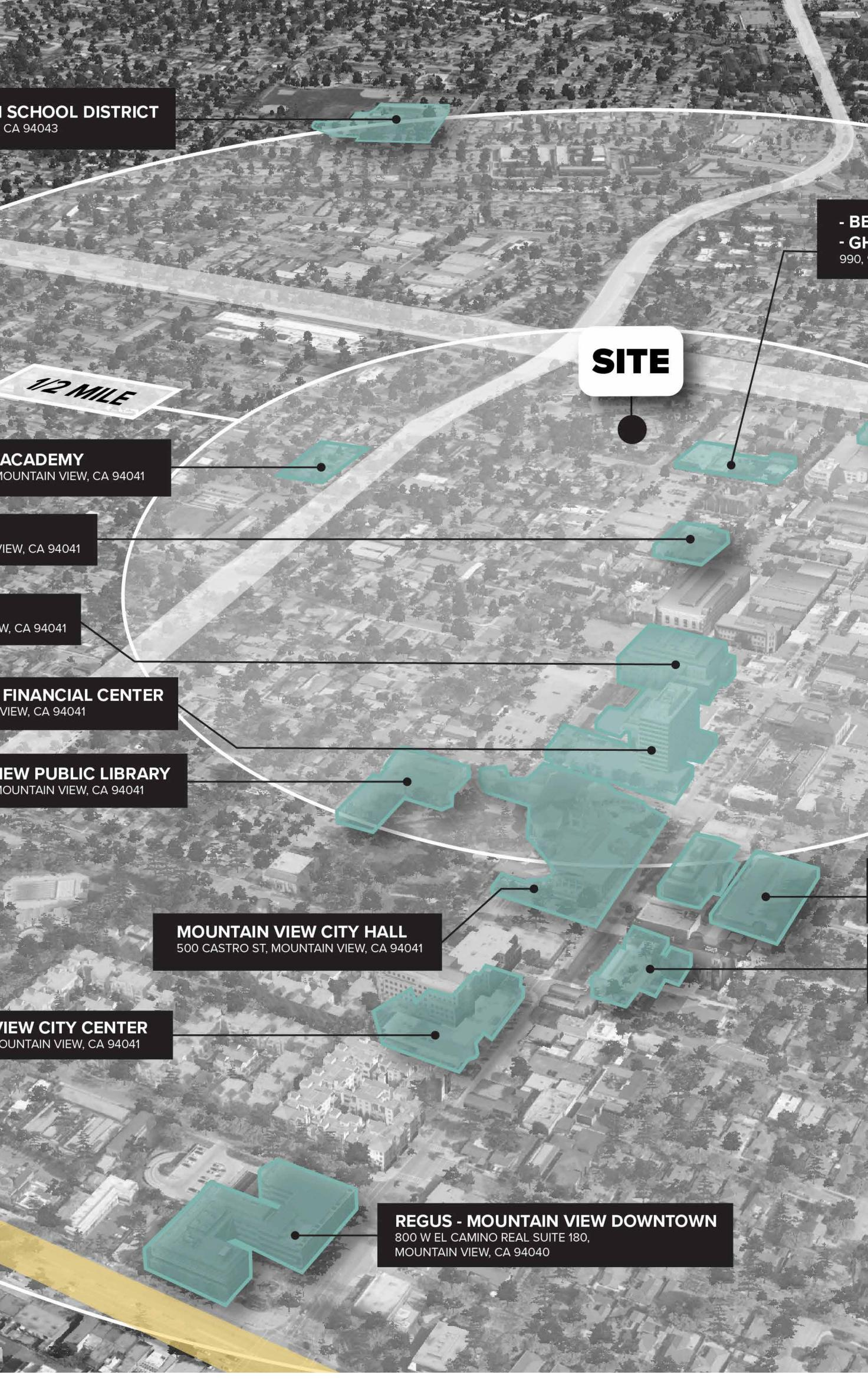
PRECEDENTS HISTORICAL BUILDINGS





MOUNTAIN VIEW PUBLIC SAFETY

CITY OF MOUNTAIN VIEW APRIL.11.2023



- BETTERHELP CORPORATE OFFICE - GHOST AUTONOMY 990, 900 VILLA ST, MOUNTAIN VIEW, CA 94041

> CONFLUENT 899 W EVELYN AVE, MOUNTAIN VIEW, CA 94041

> > HISTORIC ADOBE BUILDING 157 MOFFETT BLVD, MOUNTAIN VIEW, CA 94043

RED ROCK COFFEE 201 CASTRO ST, MOUNTAIN VIEW, CA 94041

> **NEEVA INC** 100 VIEW ST SUITE 102, MOUNTAIN VIEW, CA 94041

UNITED STATES POSTAL SERVICE 211 HOPE ST, MOUNTAIN VIEW, CA 94041

MTVWCA11 CENTRAL OFFICE 305 HOPE ST, MOUNTAIN VIEW, CA 94041

PHARMACY | KAISER PERMANENTE 555 CASTRO ST, MOUNTAIN VIEW CA 94041

WELLS FARGO BANK 599 CASTRO ST STE 150, MOUNTAIN VIEW, CA 94041


and the second second

NEIGHBORHOOD SITE CONTEXT - SITE ADJACENCIES & SURROUNDINGS A-006









01. REGUS MOUNTAIN VIEW DOWNTOWN 800 W. EL CAMINO ST. MOUNTAIN VIEW, CA 94040



04. WELLS FARGO BANK 599 CASTRO ST. STE 150, MOUNTAIN VIEW, CA 94041









MOUNTAIN VIEW PUBLIC SAFETY



02. MOUNTAIN VIEW CITY CENTER 650 CASTRO ST. MOUNTAIN VIEW, CA 94041



05. PHARMACY | KAISER PERMANENTE 555 CASTRO ST. MOUNTAIN VIEW, CA 94041



03. MOUNTAIN VIEW CITY HALL 500 CASTRO ST. MOUNTAIN VIEW, CA 94041




06. MOUNTAIN VIEW PUBLIC LIBRARY 585 FRANKLIN ST. MOUNTAIN VIEW, CA 94041





07. BANK OF AMERICA FINANCIAL CENTER 444 CASTRO ST. MOUNTAIN VIEW, CA 94041



10. RED ROCK CAFE 201 CASTRO ST. MOUNTAIN VIEW, CA 94041









MOUNTAIN VIEW PUBLIC SAFETY


08. MTVWCA11 CENTRAL OFFICE 305 HOPE ST. MOUNTAIN VIEW, CA 94041



11. MUBUS 970 W. DANA ST. MOUNTAIN VIEW, CA 94041




09. UNITED STATES POSTAL SERVICE 211 HOPE ST. MOUNTAIN VIEW, CA 94041



12. MOUNTAIN VIEW ACADEMY 360 S. SHORELINE BLVD. MOUNTAIN VIEW, CA 94041





13. BETTERHELP CORPORATE OFFICE 990 VILLA ST. MOUNTAIN VIEW, CA 94041



16. HISTORIC ADOBE BUILDING 157 MOFFETT BLVD. MOUNTAIN VIEW, CA 94043








MOUNTAIN VIEW PUBLIC SAFETY

14. GHOST AUTONOMY 900 VILLA ST. MOUNTAIN VIEW, CA 94041



17. NEEVA INC. 100 VIEW ST. SUITE 102, MOUNTAIN VIEW, CA 94041



15. CONFLUENT 899 W. EVELYN AVE. MOUNTAIN VIEW, CA 94041



18. MOUNTAIN VIEW WHISMAN SCHOOL DISTRICT 1400 MONTECITO AVE. MOUNTAIN VIEW, CA 94043













CITY OF MOUNTAIN VIEW APRIL.11.2023

FRANKLIN ST.



ZONING MATRIX

70NF:

ZONE.	FF (FUBLIC FAC
TOTAL LOT AREA (EXCLUDING REMAINDER PARCEL):	137,034 SF
NEW BUILDING FOOTPRINT:	23,900 SF
NEW PARKING STRUCTURE FOOTPRINT:	29,130 SF
TOTAL BUILDING FOOTPRINT:	53,030 SF
OPEN / GREEN AREA:	45,430 SF
TOTAL SF (INCLUDING REMAINDER):	179,551 SF
OPEN SPACE WITH REMAINDER	87,940 SF

Item	Requirement	Municipal Code Ref.	Proposed	Complies?	Variance Explana	
Permitted Use	City-owned facilities	Sec. 36.24.45	City-owned facility	Yes		
					Meets 20' minimu	
					height. Constraine	
	Equal to Height of				the available space	
Setbacks	Building, no less than 20'	Sec. 36.24.60	Front - Villa St - 20'-6"	No	building.	
					Meets 20' minimu	
					depending on how	
		Sec. 36.24.60	Rear - Evelyn - 24'	No	slightly under what	
					Meets 20' minimu	
					but less than build	
					garage frontage a	
			Side - 20' - 21' at building.		space in remainde	
		Sec. 36.24.60	10' at garage portion.	No	frontage to remai	
Lot Coverage	No more than 35%	Sec. 36.24.65	38.7%	No		
Lot Coverage including						
Remainder Parcel	No more than 35%	Sec. 36.24.65	29.5%	Yes		
Open Green Area	No less than 55%	Sec. 36.24.70	33.2%	No		
Lot Coverage including						
Remainder Parcel	No less than 55%	Sec. 36.24.70	49.0%	No		

Previously Received Comments Comment

Setback concerns, especially given assumptions re: ground-level podium parking with no wrapped units. Opts. 1 and 2 are more concerning given parking layouts shown in this Appendix. Strong recommendation to remove the juture cul-

scenario, to regularize the lot shape and gain usable Agreed. With option 2 selected, this would not need to be a cul-de-sac. de-sac on Franklin, particularly in the Opt. 2

area. Recommendation to limit/avoid surface parking and alley areas to maximize onsite open/green

space. Study creative parking solutions, including

joint garage.

Response

New public safety building meets 20' minimum setbacks, but not equal to building height. Parking structure less than minimum to allow for area for remainder parcel - increasing setbacks would decrease remainder area.

Larger surface parking occurs due to two conditions - the underground utilities not allowing vertical development in that area, and the balance of costs between structured parking and surface parking. Desire to keep visitor/public parking distinct from secure vehicle parking also considered in layout.

Parking structure is balancing cost vs. site area (as noted above). If additional participants for parking structure, this partnerships to incorporate additional parking in a can be reviewed with City to determine best configuration.

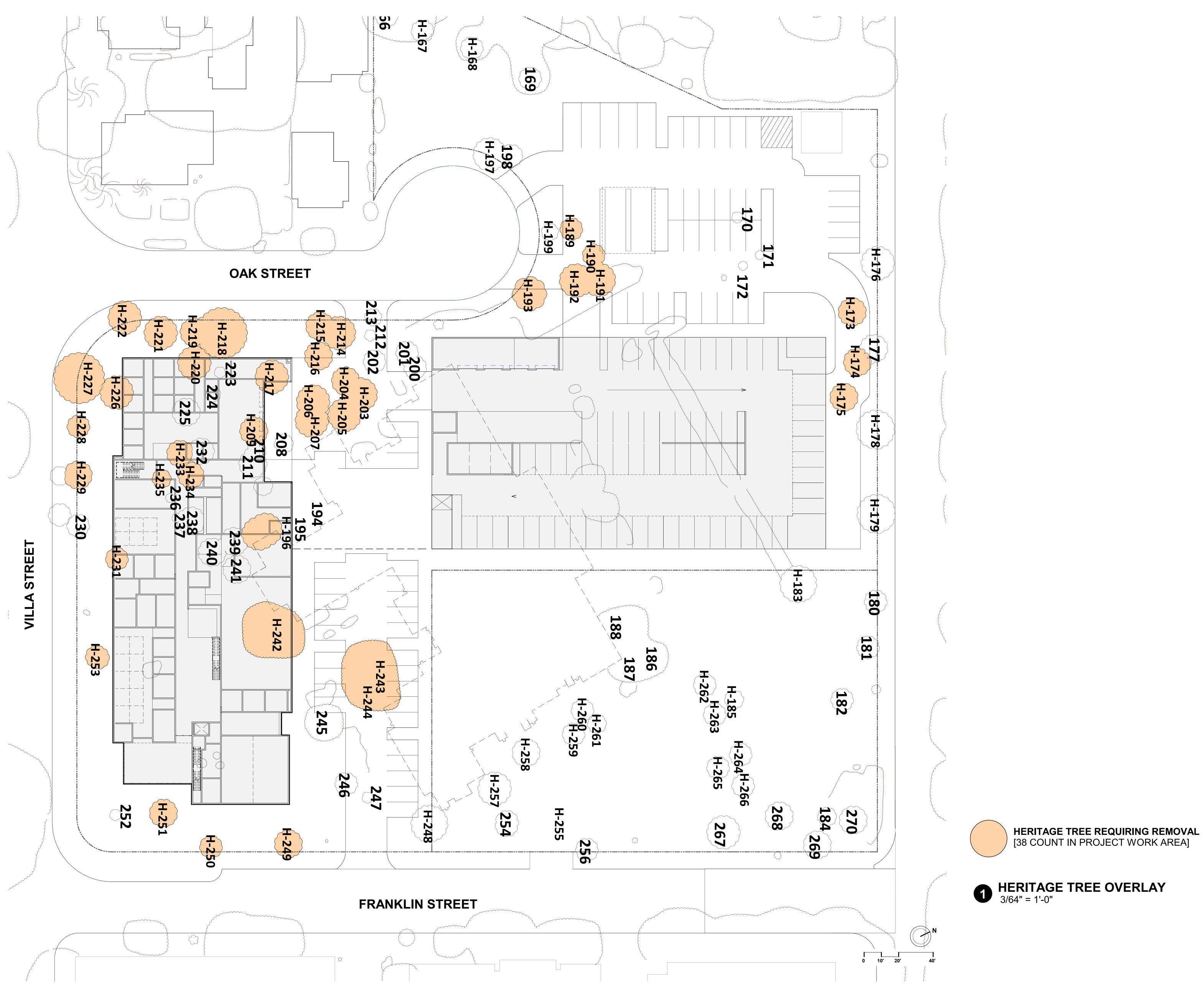
























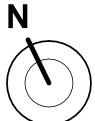




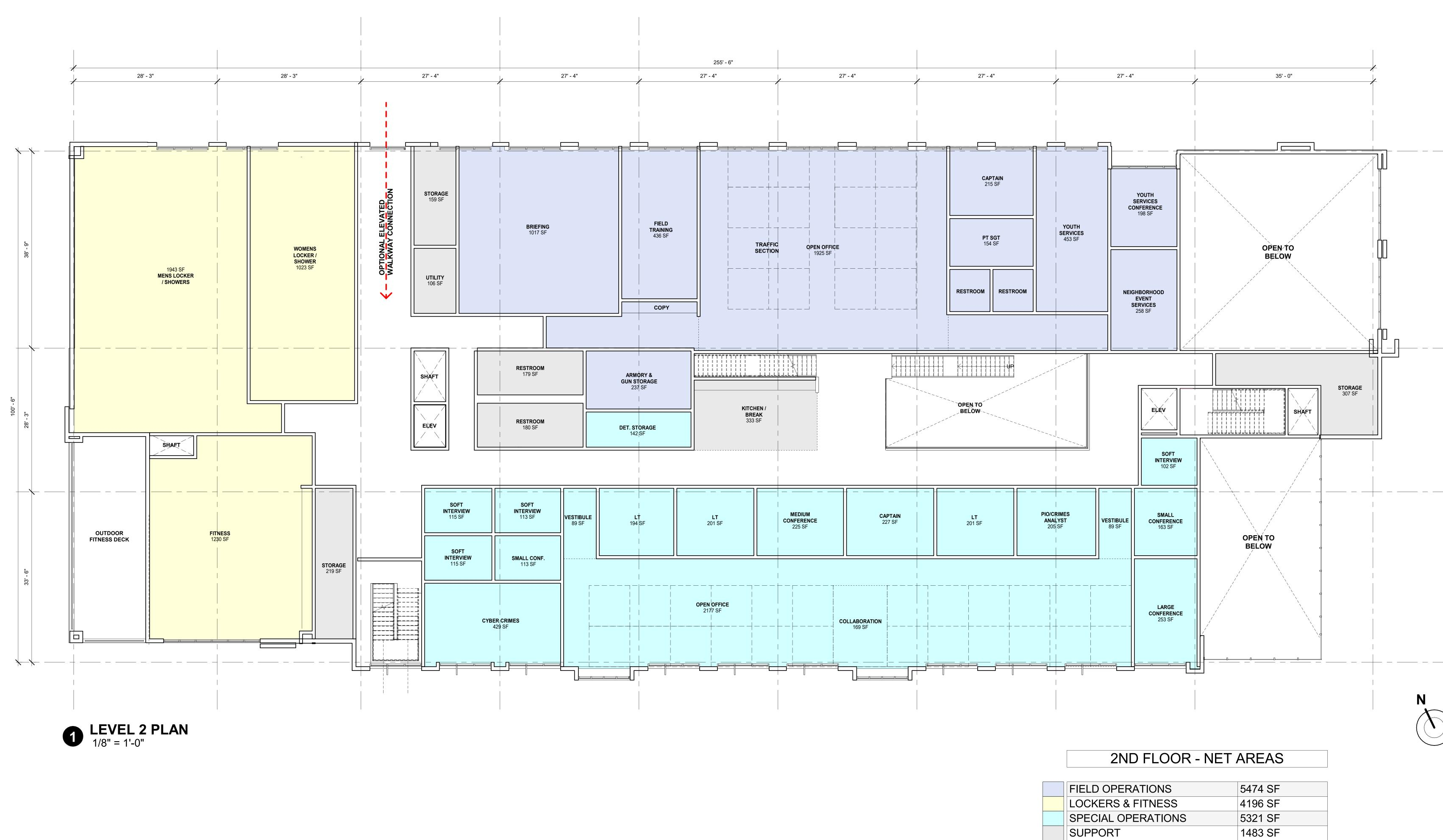
CITY OF MOUNTAIN VIEW APRIL.11.2023

1ST FLOOR GROSS - 24,756 SF

19537 SF









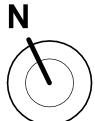




CITY OF MOUNTAIN VIEW APRIL.11.2023

2ND FLOOR GROSS - 21,951 SF

16474 SF









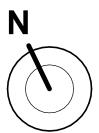


CITY OF MOUNTAIN VIEW APRIL.11.2023

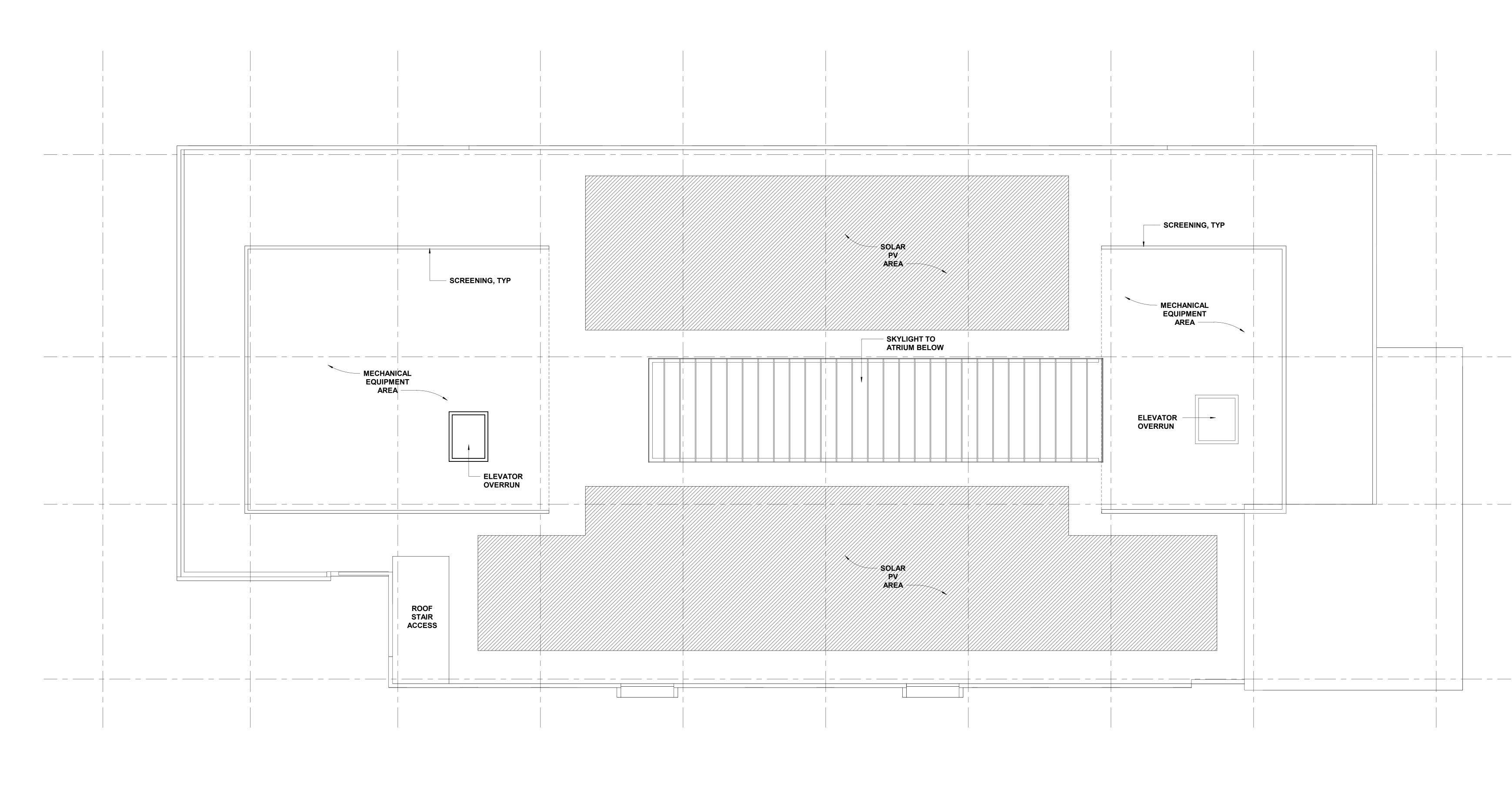
3RD FLOOR GROSS - 22,144 SF

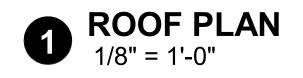
JIND I LOUIN - INE I AINEAG							
DISPATCH	1776 SF						
EOC	5293 SF						
FIRE ADMIN	3665 SF						
IT	1705 SF						
POLICE ADMIN	2936 SF						
SLEEPING QUARTERS	1204 SF						
SUPPORT	690 SF						
 	17269 SF						









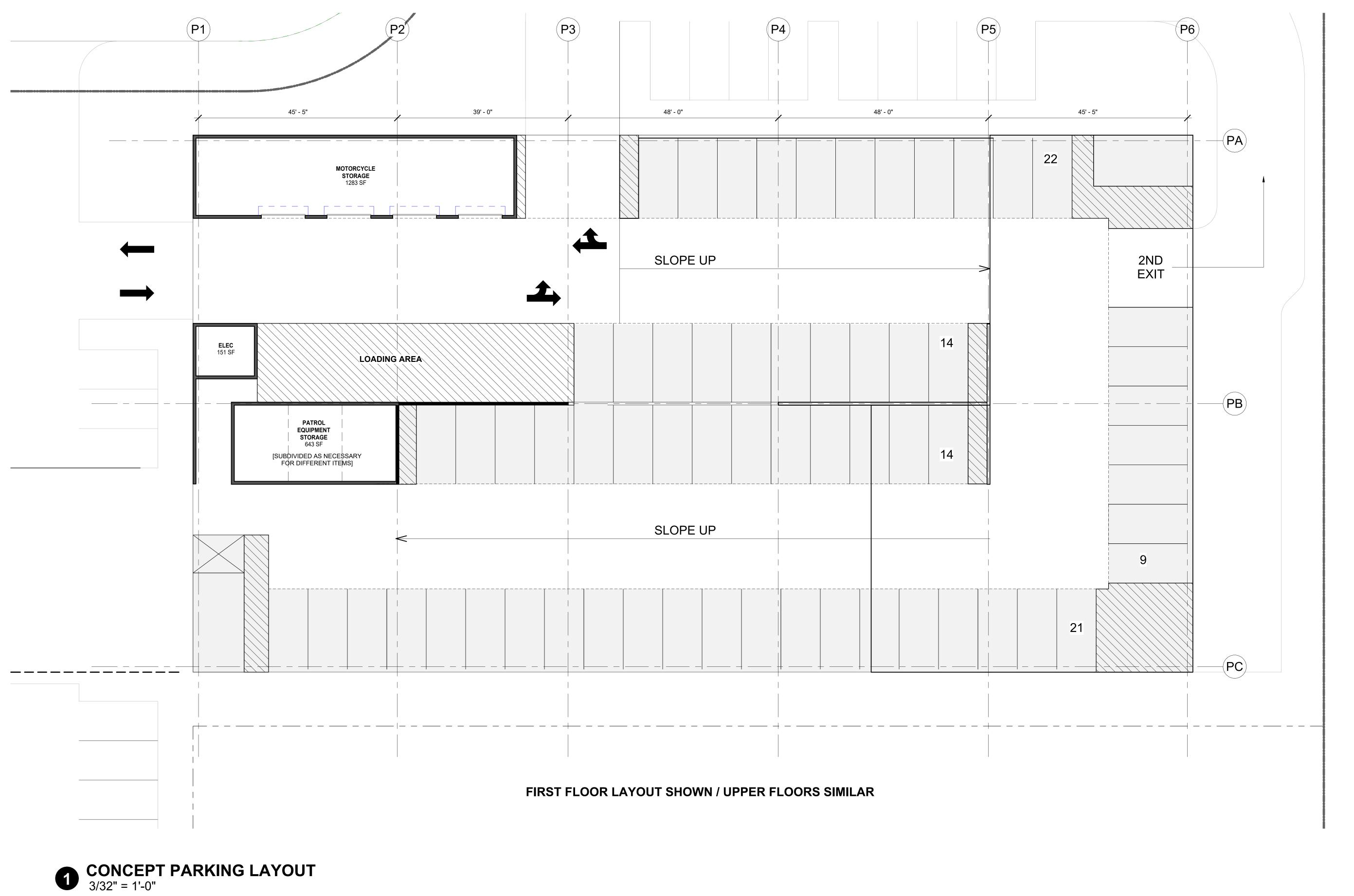










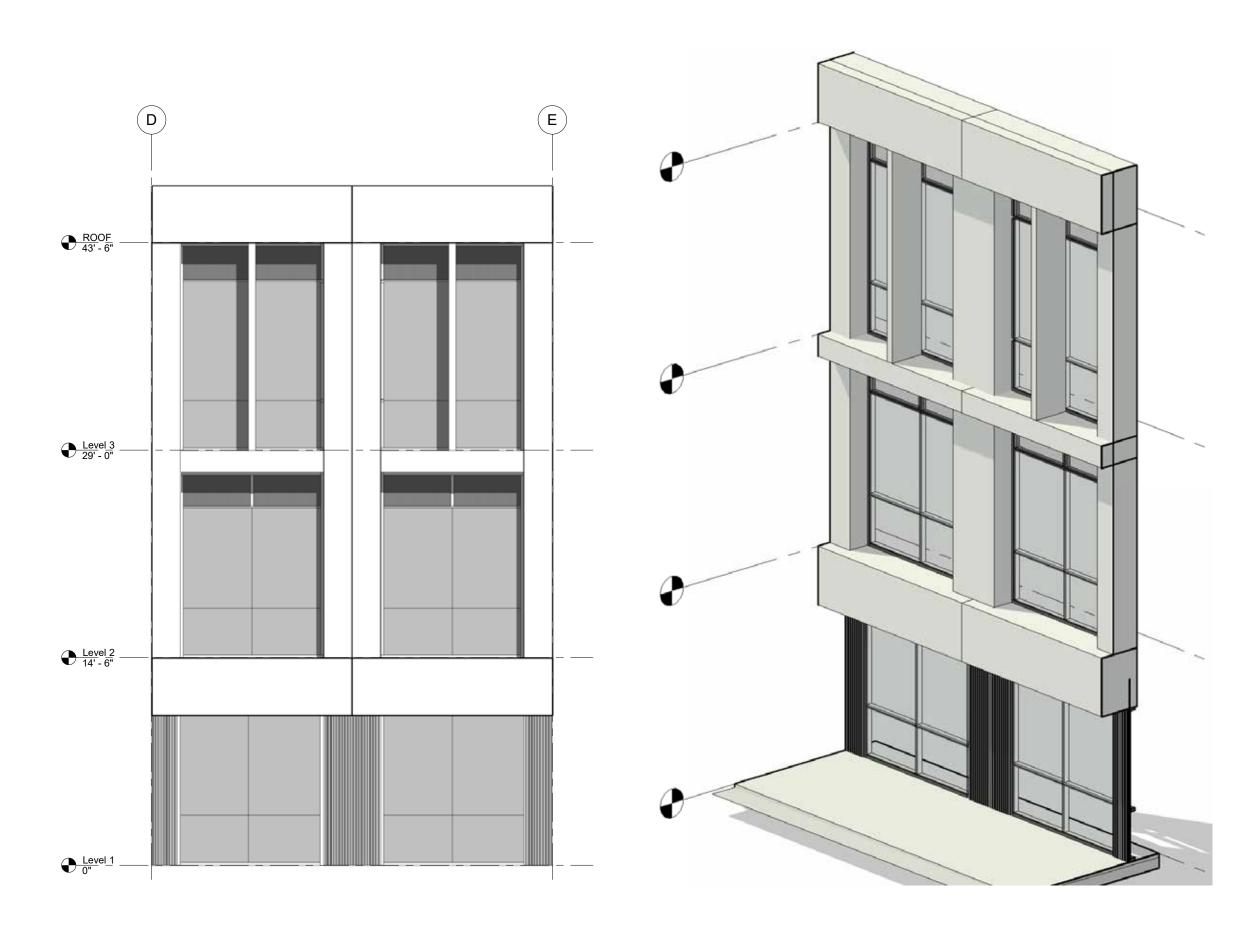












1 FACADE STUDY 1

PANELIZATION & MODULES INSPIRED FROM CIVIC BUILDING. GROUND FLOOR NOT REACTIVE TO LANDSCAPE



4 FACADE STUDY 4

EXTRUDED GLASS TO CREATE UNITZED GLASS PANEL ON ALL LEVELS. NO PRIVACY FOR NEIGHBORS.

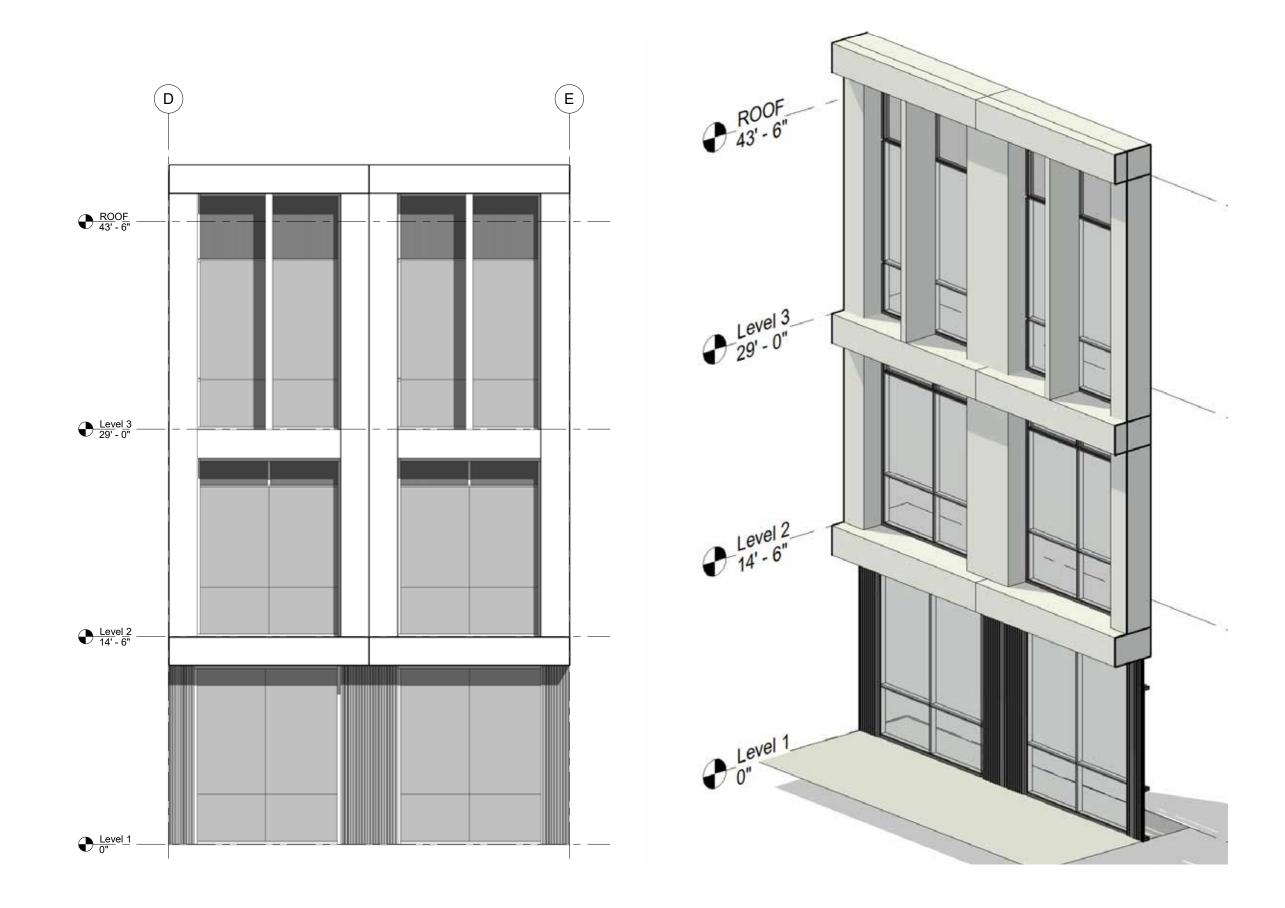




ARCHITECTS

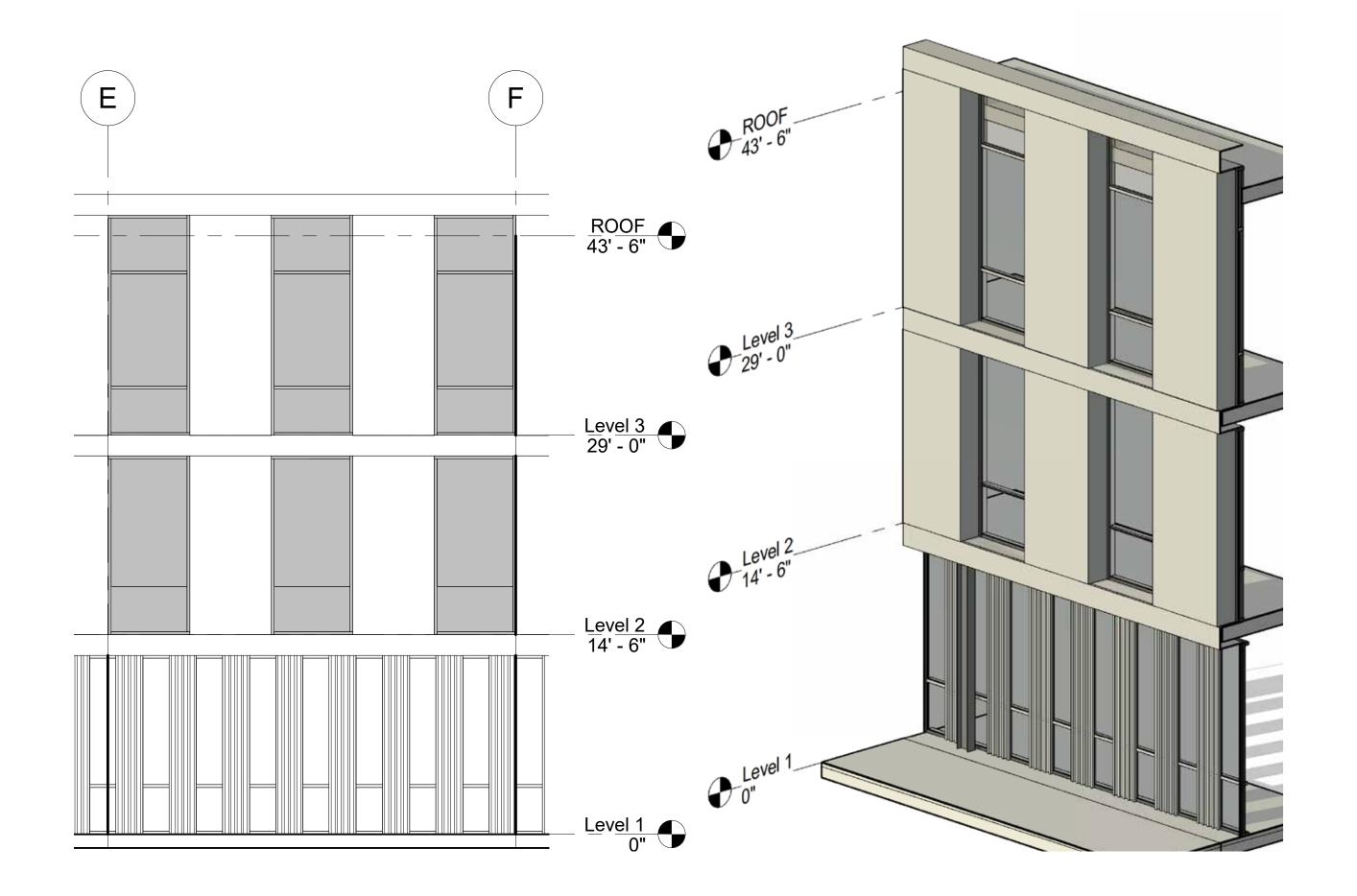
MOUNTAIN VIEW PUBLIC SAFETY

CITY OF MOUNTAIN VIEW APRIL.11.2023



2 FACADE STUDY 2

REDUCED DEPTH OF HORIZONTAL PANELS. TOP HEAVY MASS.



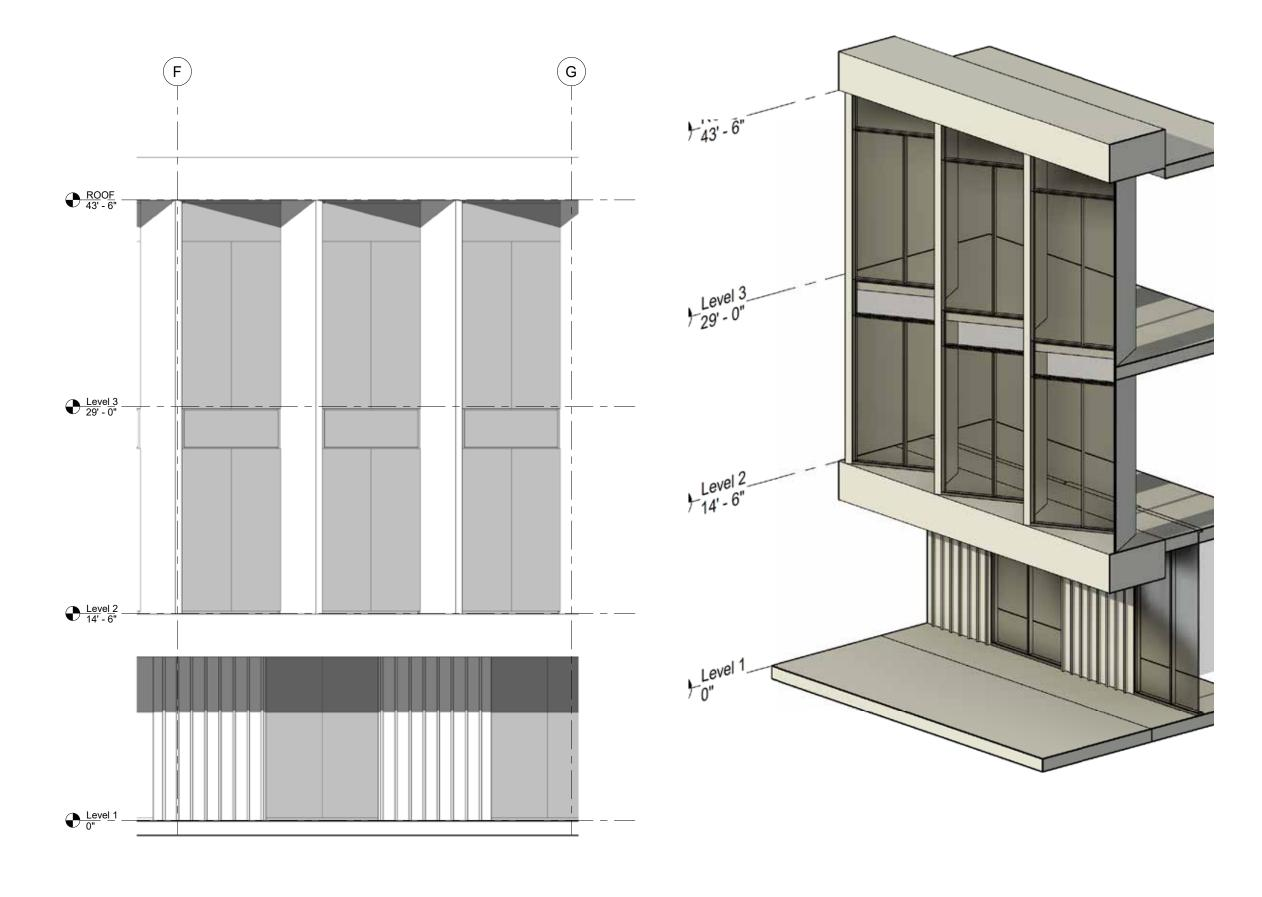
5 FACADE STUDY 5

DIVIDED FACADE WITH EQUAL GLAZING AND PRECAST PANELS. TOP HEAVY MASS WITH BUSY GROUND FLOOR



3 FACADE STUDY 3

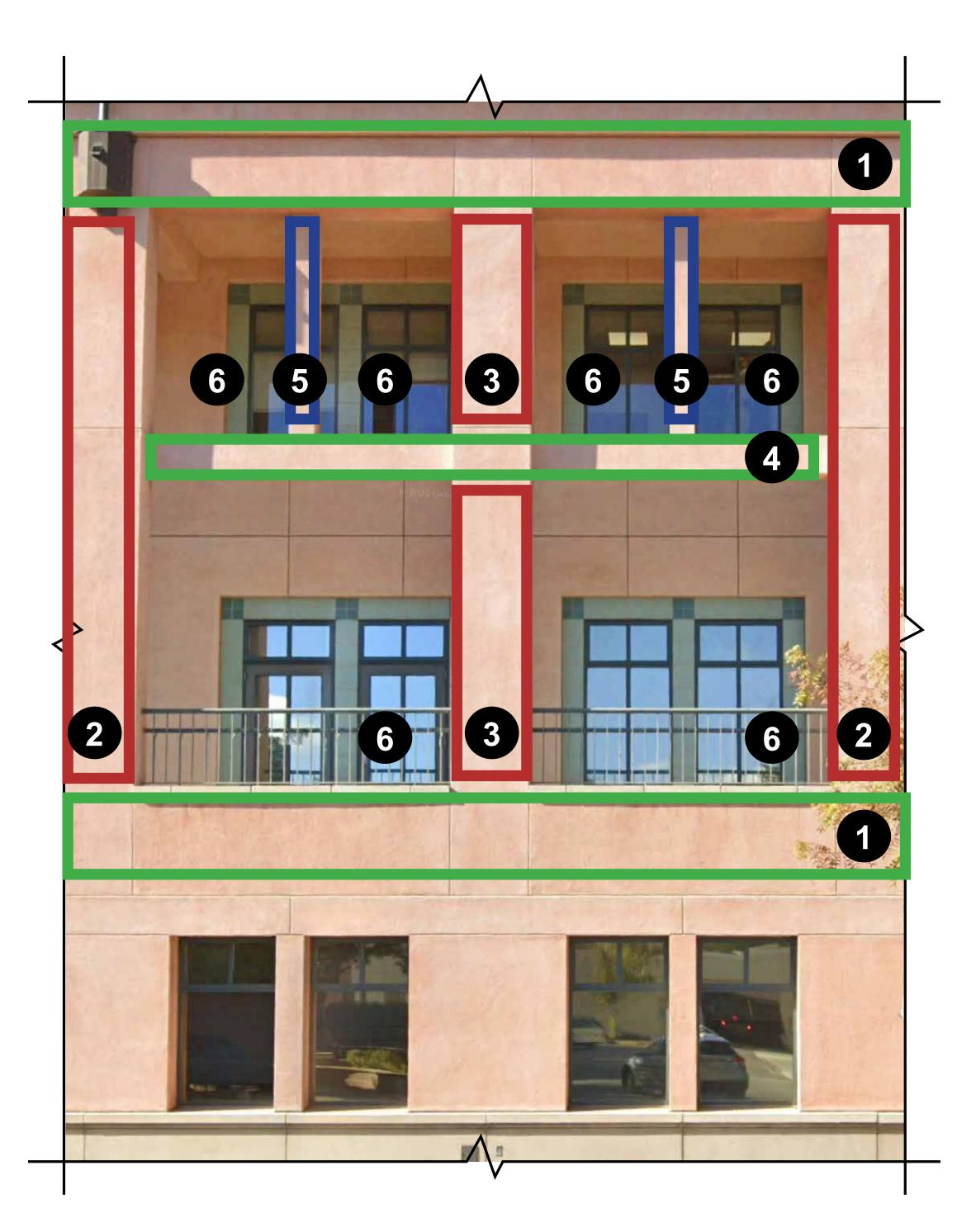
REMOVE VERTICAL SHADE ON 3RD LEVEL. REDUCED GLASS WIDTH. LIGHTER BUILDING MASS, WITH A HEAVY TOP.



6 FACADE STUDY 6

SAWTOOTH FACADE, BEST AT CONTROLLING HIGH GLARE SUN. REDUCES FLOOR AREA



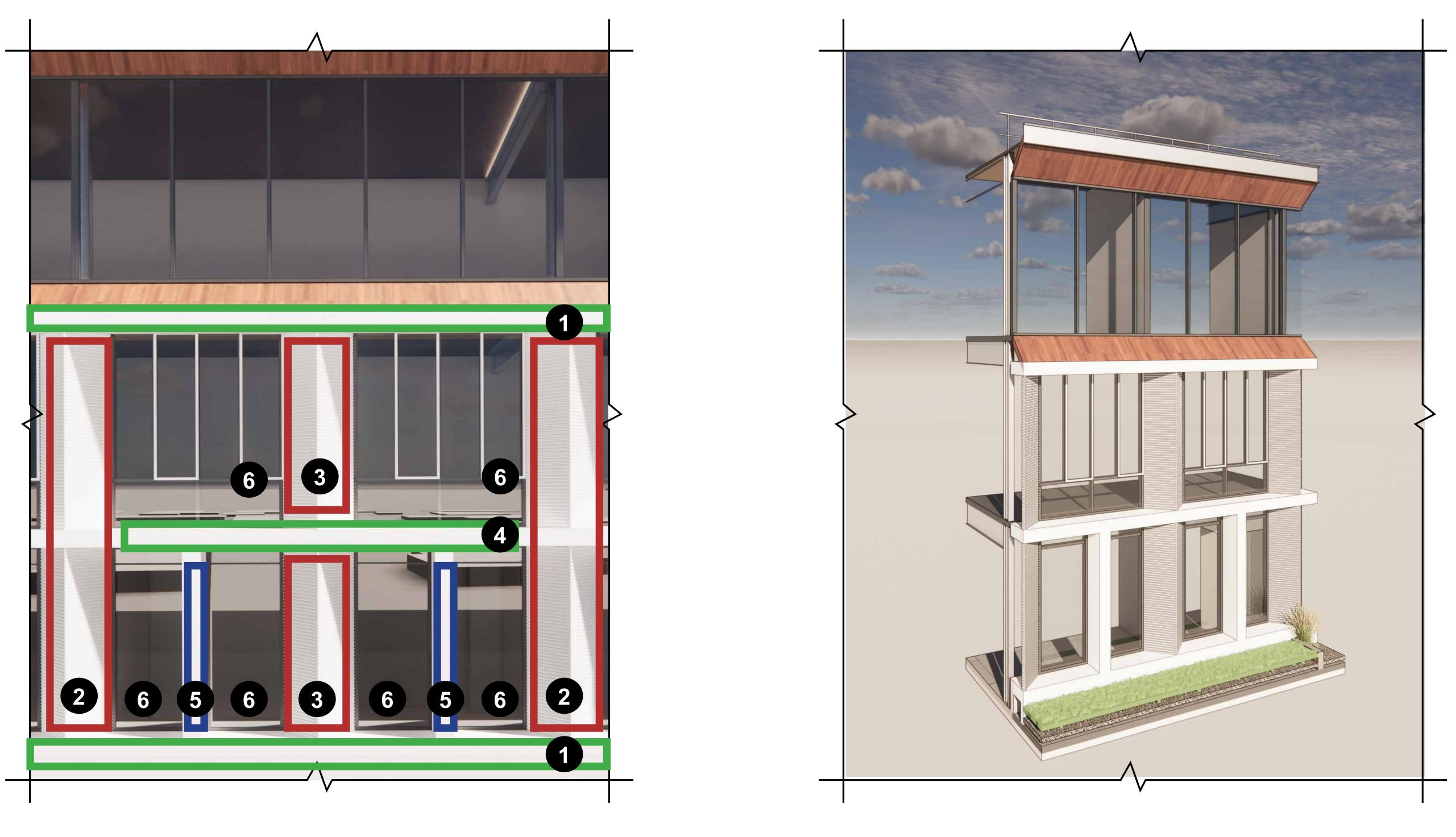


01. EXISTING PRECEDENT MOUNTAIN VIEW CITY HALL





MOUNTAIN VIEW PUBLIC SAFETY



02. FACADE MODULE

03. FACADE MODULE STUDY #1 3D VIEW







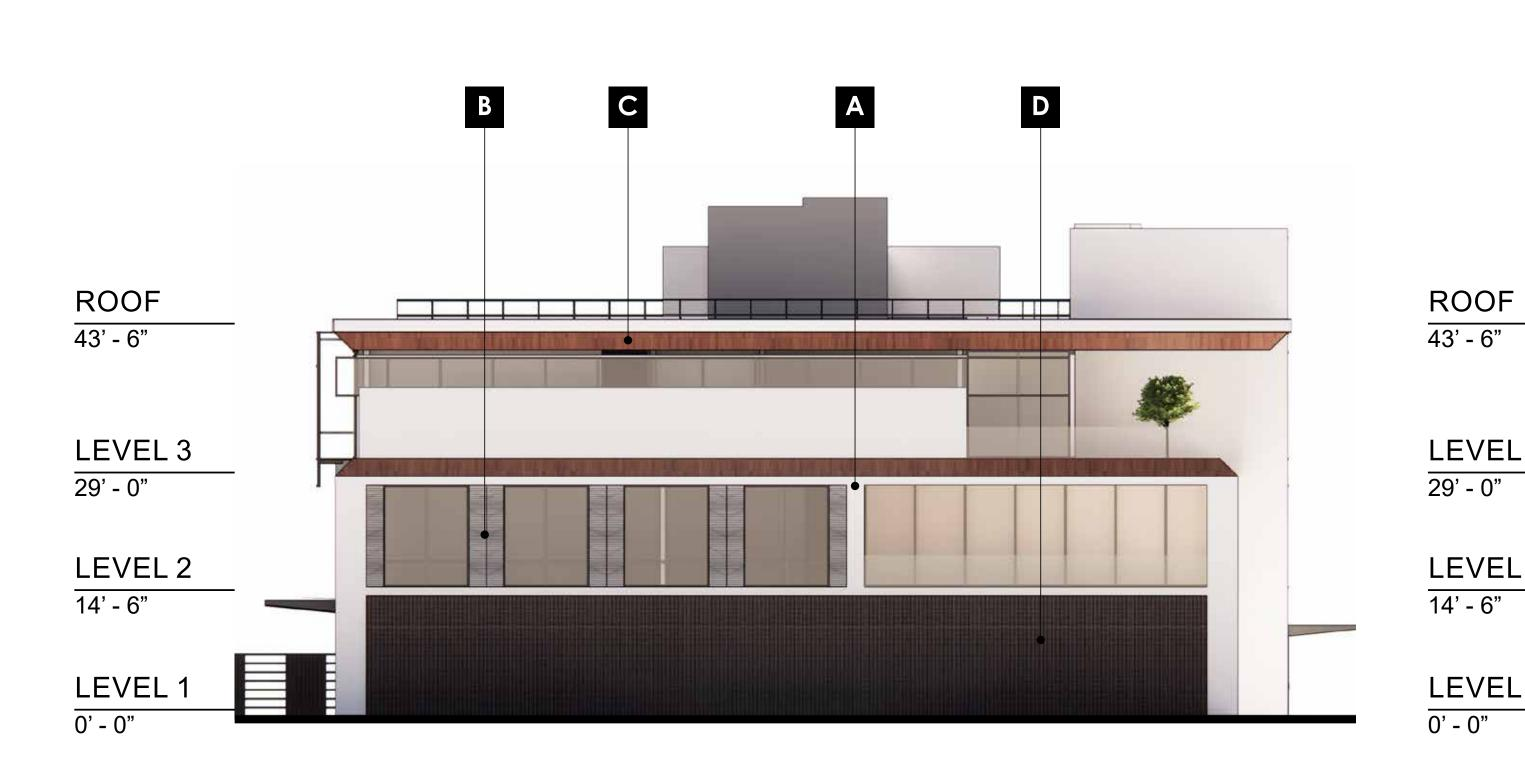


CITY OF MOUNTAIN VIEW APRIL.11.2023

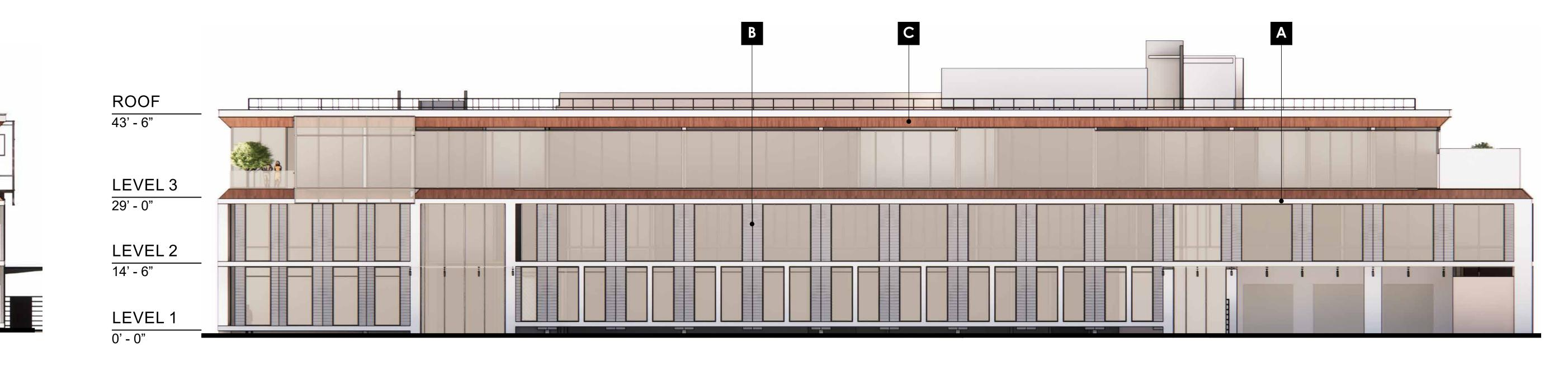
3 EAST ELEVATION





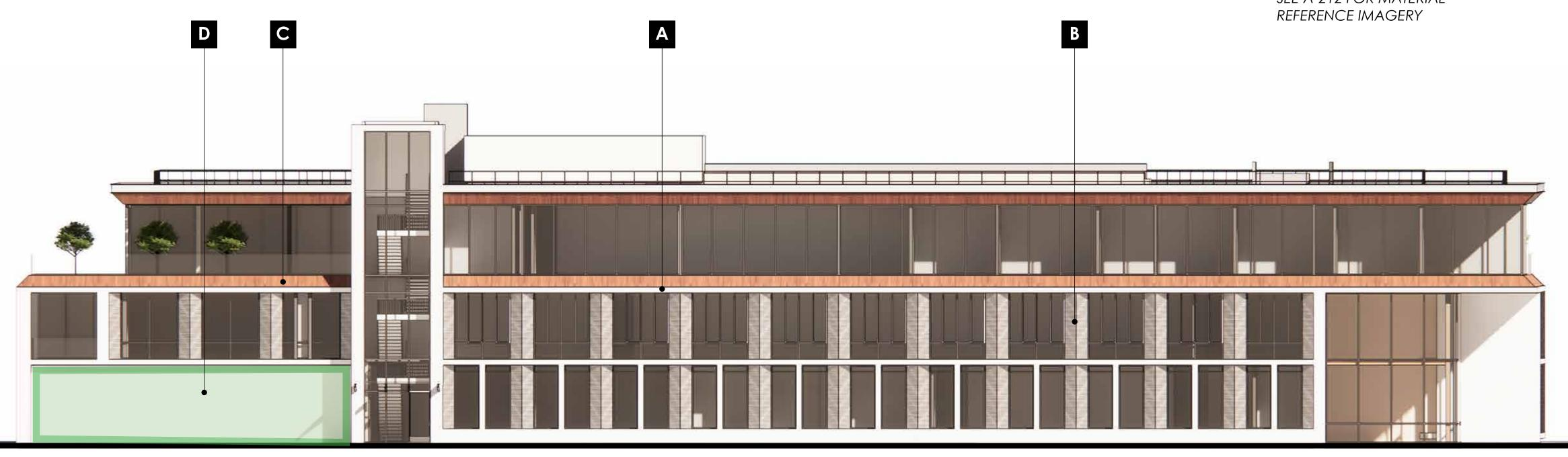






2 SOUTH ELEVATION

_EVEL 3	
29' - 0"	
_EVEL 2	
14' - 6"	
_EVEL 1	
)' - 0"	





MATERIAL LEGEND

A GLASS FIBER REINFORCED CONCRETE B TEXTURED GLASS FIBER REINFORCED CONCRETE C RESYSTA BOARD

SEE A-212 FOR MATERIAL REFERENCE IMAGERY















PERSPECTIVE AT ENTRY (WITHOUT LANDSCAPE)







MOUNTAIN VIEW PUBLIC SAFETY



PERSPECTIVE AT NORTHWEST CORNER (WITHOUT LANDSCAPE)










MOUNTAIN VIEW PUBLIC SAFETY







































01. EXISTING PRECEDENT MOUNTAIN VIEW LIBRARY

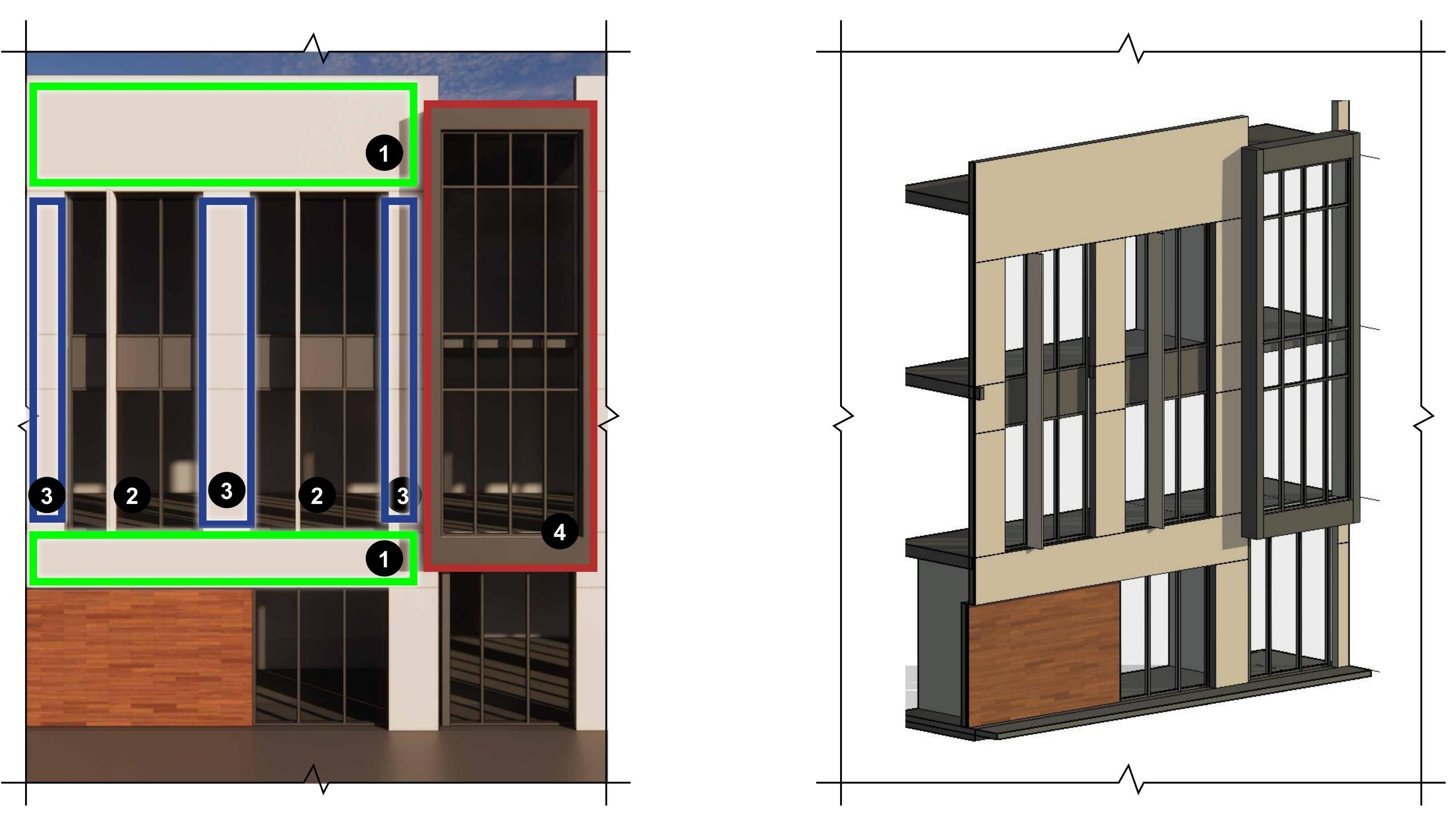






MOUNTAIN VIEW PUBLIC SAFETY

CITY OF MOUNTAIN VIEW APRIL.11.2023



02. FACADE MODULE

03. FACADE MODULE STUDY #2 3D VIEW









CITY OF MOUNTAIN VIEW APRIL.11.2023

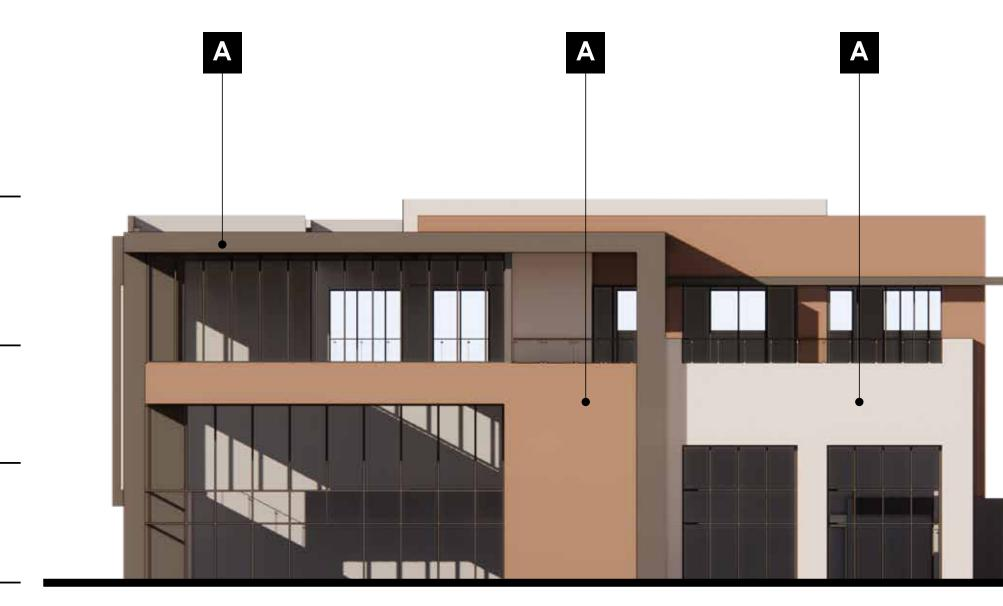


LEVEL 1 0' - 0"

LEVEL 2 14' - 6"

LEVEL 3 29' - 0"

ROOF 43' - 6"



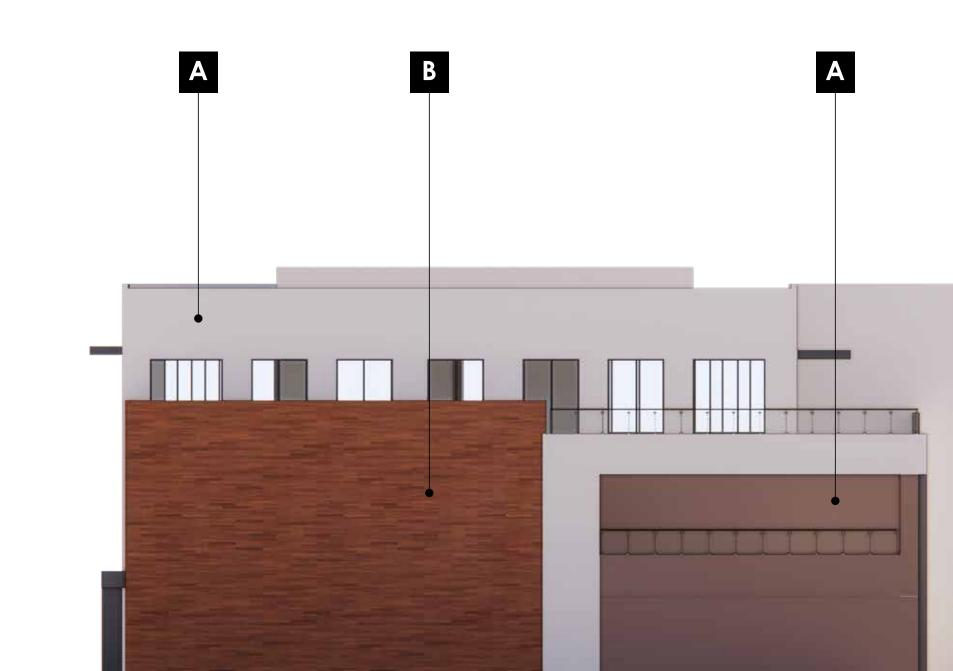


LEVEL 1 0' - 0"

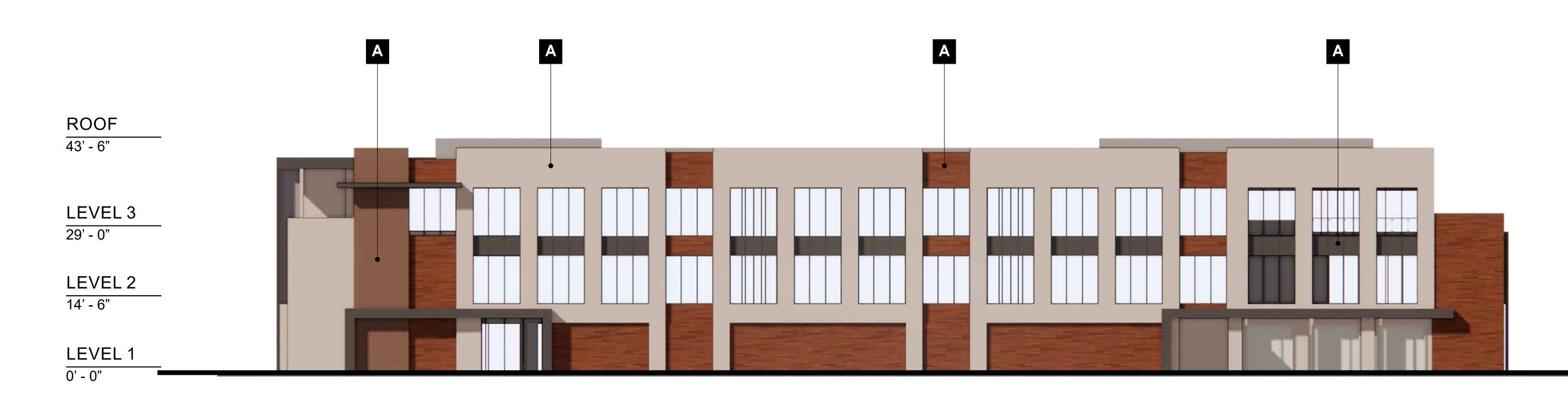
LEVEL 2 14' - 6"

LEVEL 3 29' - 0"

ROOF 43' - 6"







2 SOUTH ELEVATION

ROOF 43' - 6"	
LEVEL 3 29' - 0"	
LEVEL 2 14' - 6"	
LEVEL 1 0' - 0"	

Α





MATERIAL LEGEND

A FIBER CEMENT PLASTER

B RESYSTA BOARD

SEE A-212 FOR MATERIAL REFERENCE IMAGERY















City of Mountain View



MOUNTAIN VIEW PUBLIC SAFETY
























SUSTAINABLE RAINSCREEN SYSTEM



GARAGE SCREENING







MOUNTAIN VIEW PUBLIC SAFETY

CITY OF MOUNTAIN VIEW APRIL.11.2023

GRFC PERCAST PANELS


SSG CURTAIN WALL SYSTEM


PERFORATED METAL

SPANDREL AND FRITTED GLASS

WOOD TILES (ELEVATED BALCONIES)
















CITY OF MOUNTAIN VIEW APRIL.11.2023



GARAGE DESIGN A-213





LIVING GREEN WALL

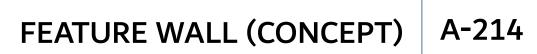


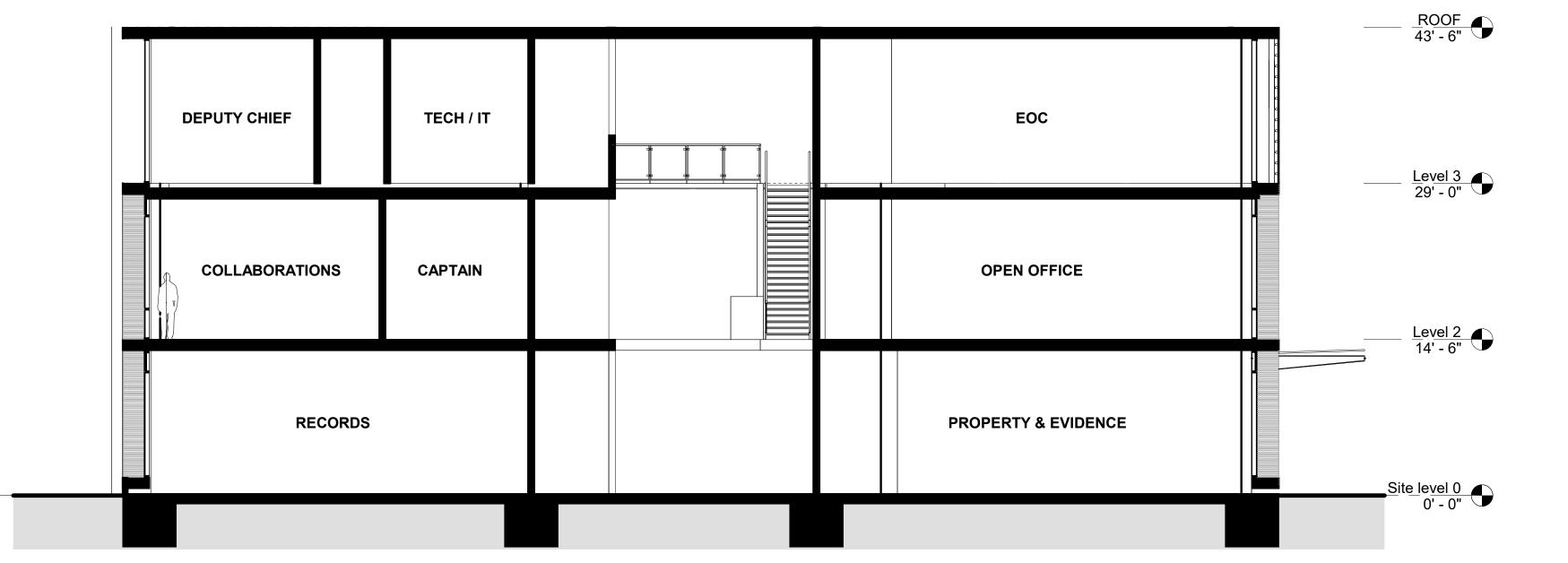
City of Mountain View

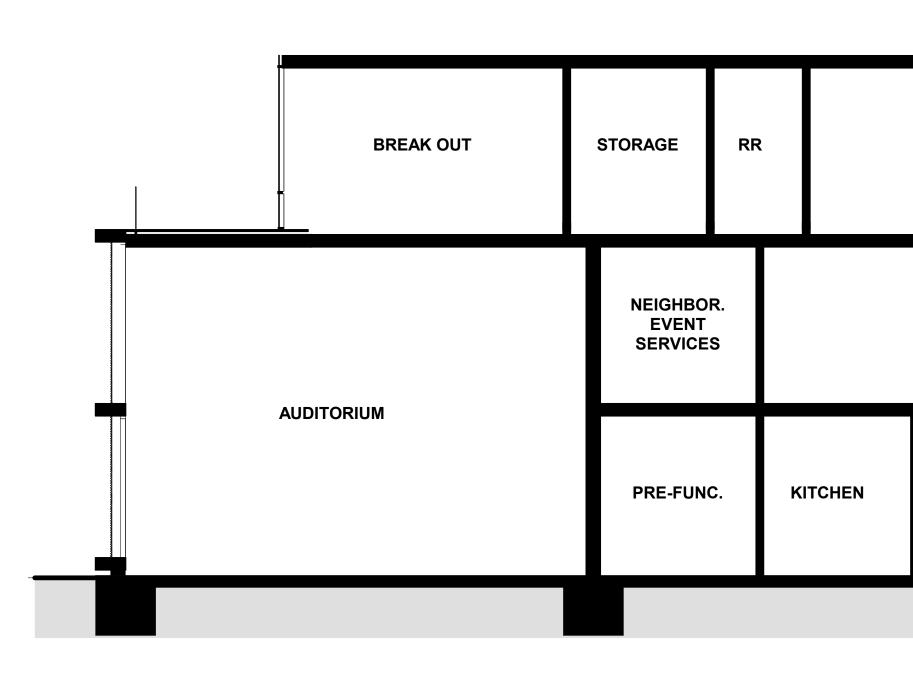


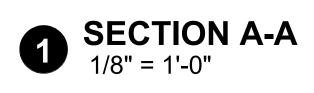
MOUNTAIN VIEW PUBLIC SAFETY











SECTION B-B 1/8" = 1'-0"





MOUNTAIN VIEW PUBLIC SAFETY

CITY OF MOUNTAIN VIEW APRIL.11.2023

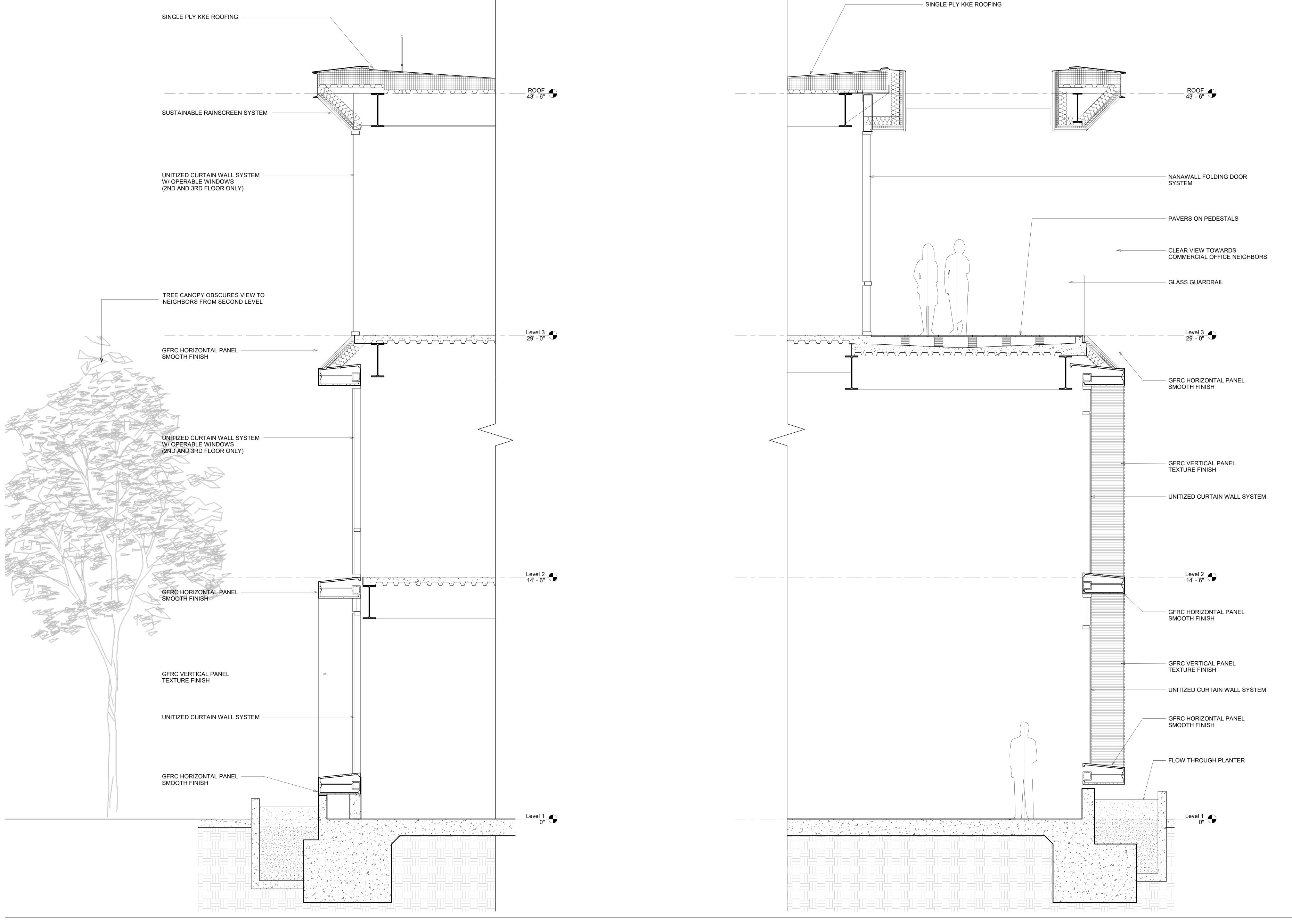
EOC		SLEEPING QUARTERS FOR 12				RR	BREAK OUT	OFFICE			
OPEN OFFICE			CIRCULATION		(CIRCULATION		FITNESS		OUTDOOR FITNESS DECK	
PROPERTY & EVIDENCE			STOP	RAGE & RECEIVING	CIRC.			SALLYPORT		STORAGE	



<u>Level 3</u> 29' - 0" <u>Level 2</u> 14' - 6"

_____ <u>ROOF</u> 43' - 6"

Site level 0 0' - 0"











METAL EDGE PLANTER

ST.

۲L

FLOW THROUGH PLANTER

TREES TO HELP SCREEN 1ST & 2ND FLOOR

BIORETENTION AREA (TYP.)

BENCH SEATING

ENHANCED PAVERS

ENTRY PLAZA

-





MOUNTAIN VIEW PUBLIC SAFETY





LOUNGE AREA WITH SEATING

RAISED PLANTERS

BARBECUE WITH BAR TOP SEATING

OVERHEAD SHADE TRELLIS

POTTERY IN GRAVEL

ARTIFICIAL TURF LOUNGE AREA







MOUNTAIN VIEW PUBLIC SAFETY

10.00






			 Mil	
METAL EDGE PLANTERS	Sec. a	- E. day		
			to a la l	
RAISED PLANTER			the .	
CONCRETE			1	
SEATING ELEMENTS	10.12.33			- F
FLAG POLE				
GRAVEL				
ENTRY PLAZA				
PUBLIC RIGHT OF WAY				





CITY OF MOUNTAIN VIEW APRIL.11.2023



CONCRETE PAVERS

OUTDOOR SPACE FOR AUDITORIUM

BOLLARD (TYP.)

TREE GRATES

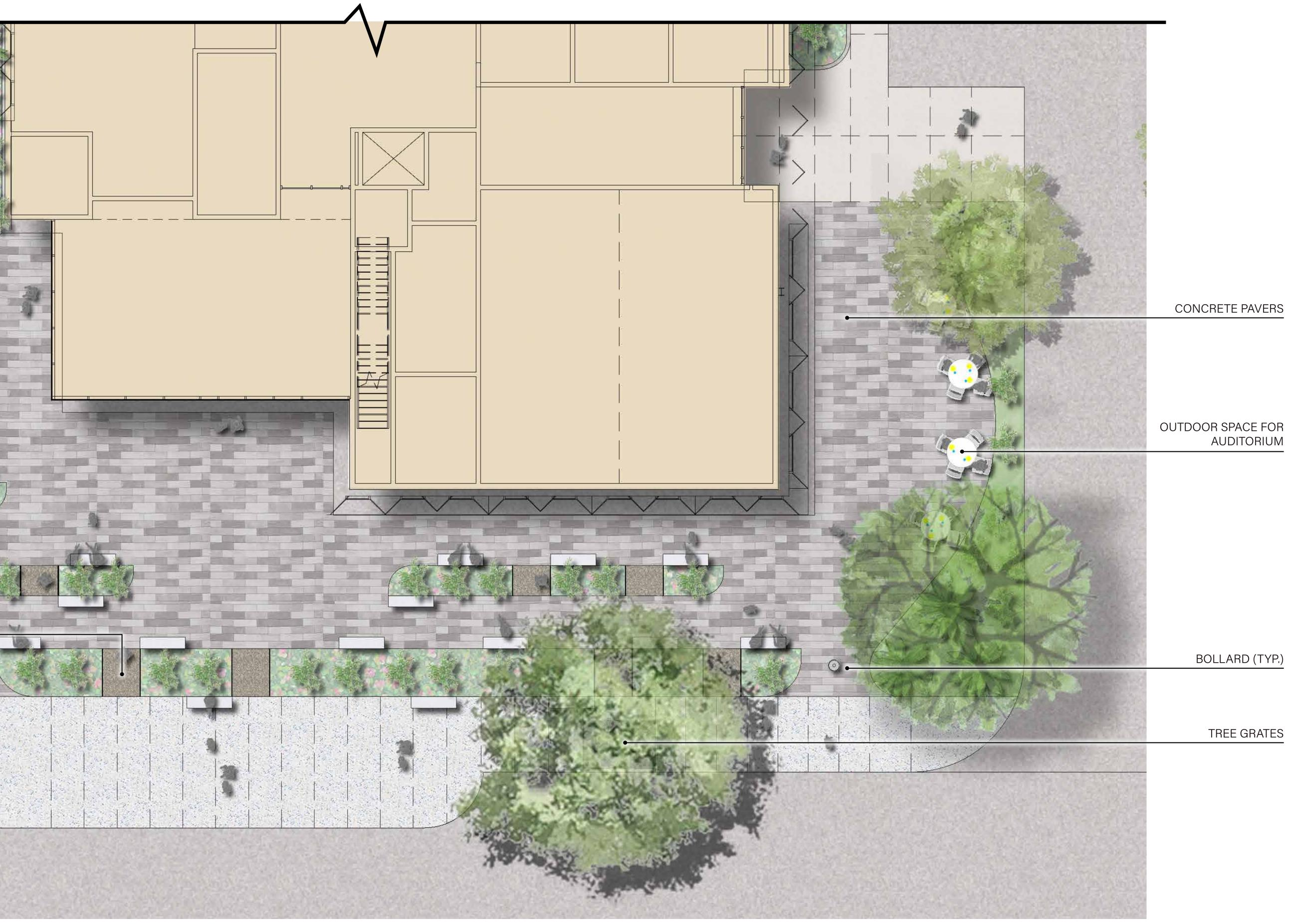
METAL EDGE PLANTERS				
			a solution of the solution of	
RAISED PLANTER	112423		Apr .	
BENCHES (TYP.)				
DECOMPOSED GRANITE (TYP.)				
	5-21-5-5-5	ALL STREET		
ENTRY PLAZA			<	
PUBLIC RIGHT OF WAY				







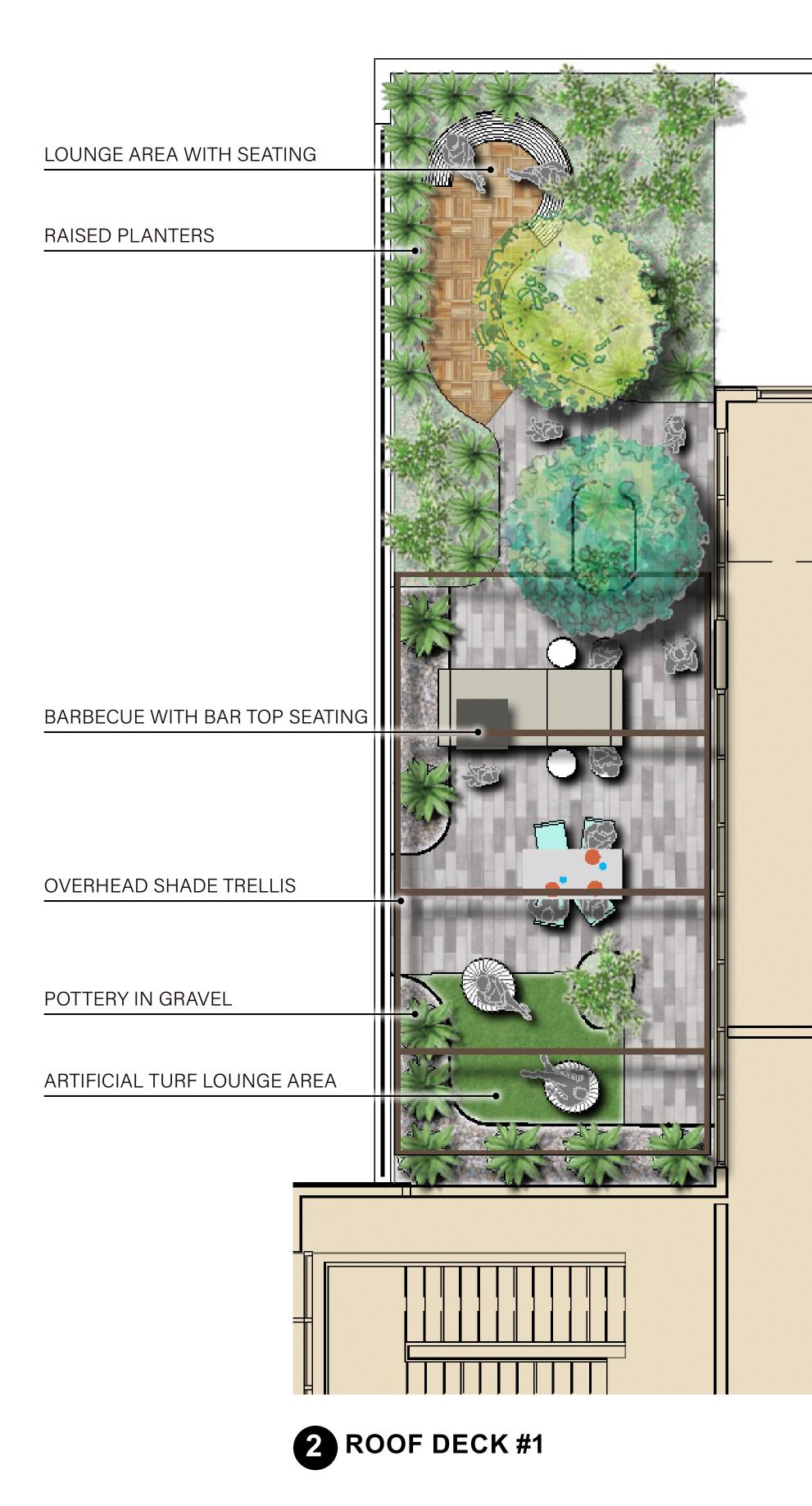
CITY OF MOUNTAIN VIEW APRIL.11.2023



BOLLARD (TYP.)

CONCRETE PAVERS

TREE GRATES

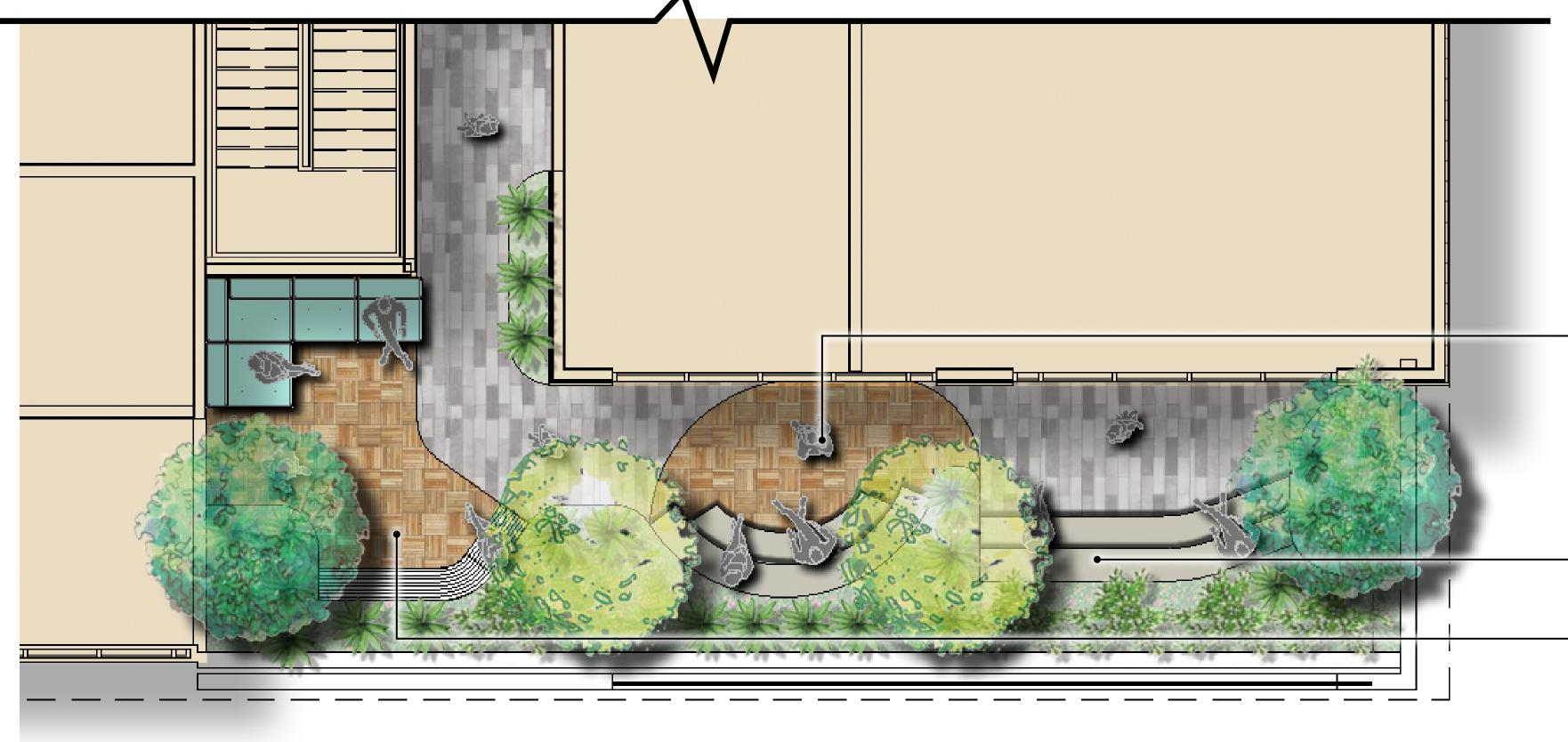








CITY OF MOUNTAIN VIEW APRIL.11.2023





1 ROOF DECK #2



LOUNGE AREA WITH SEATING

OUTDOOR BREAKOUT SPACE

ENHANCED PAVERS









1 PERSPECTIVE FROM VILLA STREET







MOUNTAIN VIEW PUBLIC SAFETY













PERSPECTIVE FROM VILLA STREET







MOUNTAIN VIEW PUBLIC SAFETY











TREES






Acer rubrum Red Maple


BIORETENTION





Bouteloua gracilis 'Blonde Ambition' Blue Grama Grass

CONTAINER PLANTS





Acer palmatum var. dissectum 'Monfrick' Velvet Viking Japanese Maple



City of Mountain View



MOUNTAIN VIEW PUBLIC SAFETY

CITY OF MOUNTAIN VIEW APRIL.11.2023

Acer x freemani Freeman Maple

Magnolia grandiflora 'Little Gem' Magnolia Little Gem



Carex divulsa Berkeley Sedge



Iris douglasiana Douglas Iris



Bambusa multiplex 'Golden Goddess' Golden Goddess Bamboo



Chrondopetalum tectorum Cape Rush

Populus tremuloides Quaking Aspen

Prunus carolina **Carolina Cherry Laurel**



Pyrus calleryanna 'Chanticleer' **Chanticleer** Pear

Sisyrinchium californicum Yellow-eyed Grass

'No Mow' Grass


Cordyline x 'JURred' Festival Burgandy Cordyline






Otatea acuuminata Mexican Weeping Bamboo

PLANTING PALETTE L-011



SHADE STRUCTURE



METAL EDGE PLANTERS









MOUNTAIN VIEW PUBLIC SAFETY

CITY OF MOUNTAIN VIEW APRIL.11.2023










PRECAST CONCRETE PLANTER



SMOKE GRAY BOULDERS



PEWETER GRAY CRUSHED ROCK



TREE WELL




SEATING ELEMENTS




SEATING ELEMENTS



REDWOOD BARK MULCH




PAVED COLORS + PATTERNS







BOLLARDS + LIGHTING





STEEL FENCING - SLATS

DECOMPOSED GRANITE





AERIAL PERSPECTIVE - VIEW AT ENTRY PLAZA (OPTION 1)







MOUNTAIN VIEW PUBLIC SAFETY





AERIAL PERSPECTIVE - VIEW AT ENTRY PLAZA (OPTION 2)







MOUNTAIN VIEW PUBLIC SAFETY













AERIAL PERSPECTIVE - VIEW AT ENTRY PLAZA (OPTION 1)



City of Mountain View



MOUNTAIN VIEW PUBLIC SAFETY























