

BREVIATIONS			PROJEC	CT DIRECTORY
AND EXISTING NEW AT AIR CONDITIONING ADDENDUM ABOVE FINISHED FLOOR ARCHITECT OR ARCHITECTURAL BOARD BUILDING BOTTOM OF BACK OF HOUSE BUILETIN CENTER LINE CLEAN OUT CELLING CLEAR CONCRETE MASONRY UNIT COLUMN CONCRETE CONTINUED OR CONTINUOUS COORDINATE CONTINUED OR CONTINUOUS COORDINATE CORRIDOR CENTER DEMOLITION DETAIL DOOR DETAIL DOOR DETAIL DOOR DETAIL DOOR FINISH FINISH OF FINISHED FINISH OF FINISH FINISH OF FINISHED FINISH OF FINISHED FINISH OF FINISHED FINISH OF FINISHED FINISH OF FINISH FINISH OF FINISH FINISH OF FI	M.D.F MACH. MAX. MECH. MEZZ. MFG. MGR. MIN. MISC. MTD. MTL. N N.T.S. N/A NIC O.C. O.D. O/ OPP. PART. PJ PLUMB. PLYWD. R R.C.P. REF. REQ'D REV. RM. S S.C. S.F. S.S. SCH. SECT. SJM. SPEC. SQ. SSD STD. STL. STOR. STRUCT. SUSP. T & G TBD T.O. TEL. TEMP. TYP. U.B.C. U.S. UON UC VCT VIF VEST.	MEDIUM DENSITY FIBERBOARD MACHINE MAXIMUM MECHANICAL MEZZANINE MANUFACTURER MANAGER MINIMUM MISCELLANEOUS MOUNTED METAL METAL NORTH NOT TO SCALE NOT APPLICABLE NOT IN CONTRACT ON CENTER OUTSIDE DIAMETER OVER OPPOSITE PARTITION PROJECT PLUMBING PLYWOOD RADIUS REFLECTED CELLING PLAN REFERENCE REQUIRED REVISION SOUTH SUSPENDED CELLING SQUARE FEET STAINLESS STEEL SCHEDULE SECTION SHEET SIMILAR SPECIFICATION (S) SQUARE SEE STRUCTURAL DRAWINGS STANDARD (S) STEEL STORAGE STANDARD (S) STEEL STORAGE STRUCTURE OR STRUCTURE OR STRUCTURE OR STRUCTURAL SUSPENDED TONGUE AND GROOVE TO BE DETERMINED TOP OF TELEPHONE TEMPERED OR TEMPORARY TYPICAL UNIFORM BUILDING CODE UNDER SIDE UNDER SIDE UNIESS OTHERWISE NOTED UNDER SOUTH VINYL COMPOSITION TILE VERIFY IN FIELD VESTIBULE	DESIGNER: SAFAEI DESIGN GRO 127 KELTON AVE. SAN CARLOS, CA 94 CONTACT: PHONE: EMAIL: OWNERS: KHOSROW MEHRAN PHONE: PROJECT ARBORIST CARLOS ZAZUETA ZAZUETA TREE SPE ISA CERTIFIED ARBO PHONE:	070 SALAR SAFAEI 415.967.2527 SALAR@SAFAEIDESIGN.COM ** 408.391.4570 ** CIALISTS
				PROJECT INFORMATION
ВООК 154 21 HINE 1 100 1 1 100				PROJECT STREET ADDRESS: 420 ESCUELA AV MOUNTAIN VIEW 94040-2005 APN: 154-21-005

TRA DET. MAP 72 LAWRENCE E. STONE — ASSESSOR Cadastral map for assessment purposes only. Compiled under R. & T. Code, Sec. 327. Effective Roll Year 2022-2023

DRAWING INDEX

ARCHITECTURAL: A0.00 COVERSHEET A1.01 (E) SITE PLAN A1.02 (P) SITE PLAN AND PROPOSED TREE LOCATIONS A1.03 (P) TREE CANOPY PROPOSED



DESIGNER: SAFAEI DESIGN GROUP SALAR SAFAEI PHONE: 415.96 SALAR (415.967.2527) EMAIL: SALAR@SAFAEIDESIGN.COM OWNER:

OWNER: KHOSROW MEHRANY ADDRESS: 64 MARIPOSA AVE. LOS GATOS, CA 95030 PHONE: 408.603.6366 EMAIL: KHOSROW@GMAIL.COM

Revision No.

Date

SIGNATURES

Written dimensions on these drawings shall have precedence over scaled dimensions. Drawings shall not be scaled. Contractors shall verify, and be responsible for, all dimensions and conditions shown by these drawings. Shop details must be submitted to this office for approval before proceeding

with fabrications. The drawings and their design content are the sole property Safaei Design Group and may not be reused or reproduced in any manner without our express written consent.

Job Title 420 Escuela Ave.

Job Address 420 Escuela Ave, Mountain view, CA

Date 05.30.2023

Issued For TREE REMOVAL PERMIT

Job No. 401

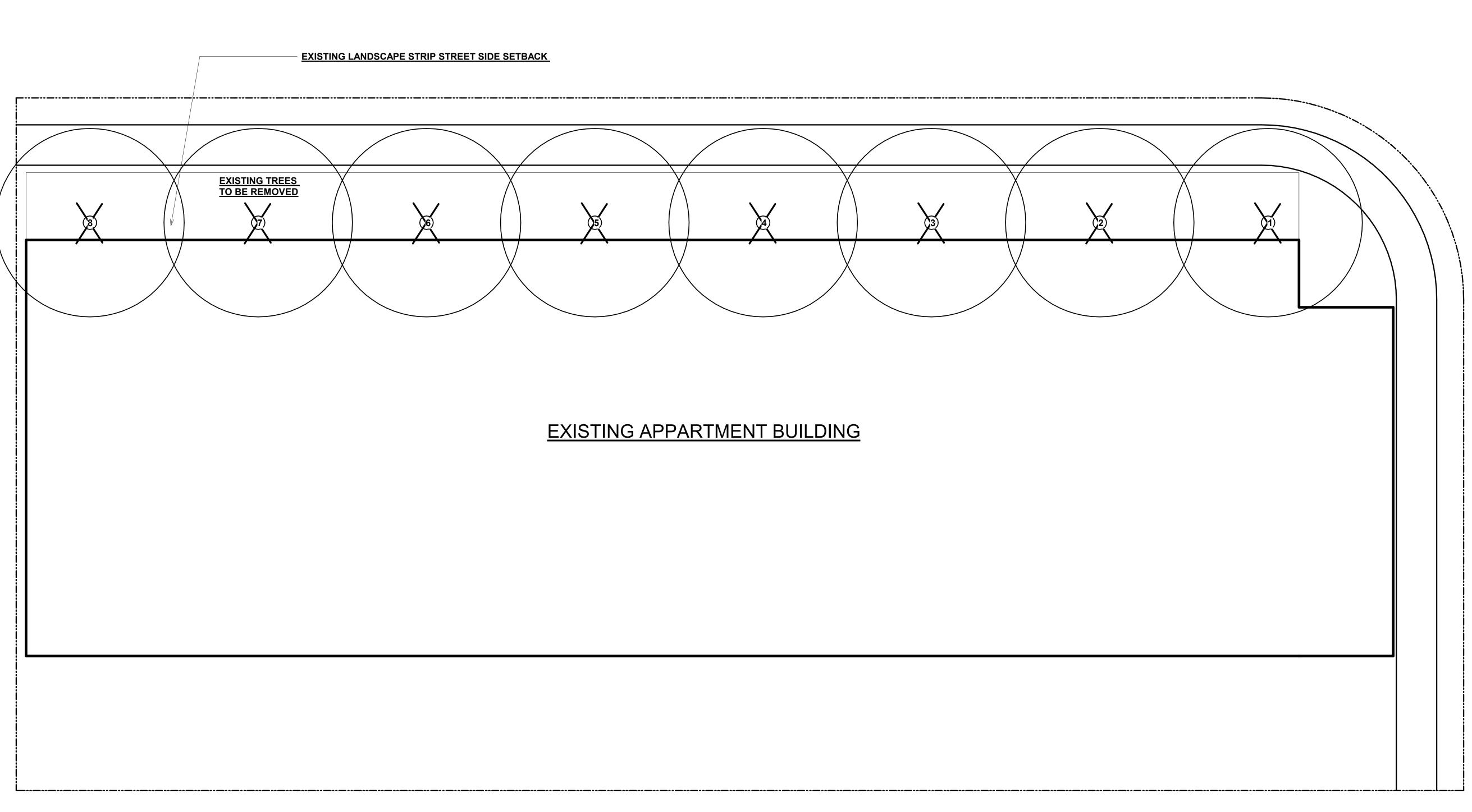
Drawn By: Author

y: Checked By: Checker

Scale As indicated


Sheet Title COVER SHEET





Size: Tree 1. Circumference = 53 inches Tree 2. Circumference = 66 inches Tree 3. Circumference = 68 inches Tree 4. Circumference = 73 inches Tree 5. Circumference = 66 inches Tree 6. Circumference = 63 inches Tree 7. Circumference = 63 inches Tree 8. Circumference = 73 inches

Diameter = 10 inches Distance to building = 26 inches Diameter = 23 inches Distance to building = 22 inches Diameter = 21 inches Distance to building = 3 inches Diameter = 23 inches Distance to building = 14 inches Diameter = 18 inches Distance to building = 21 inches Diameter = 14 inches Distance to building = 12 inches Diameter = 18 inches Distance to building = 10 inches Diameter = 22 inches Distance to building = 20 inches



(E) SITE PLAN AND TREE REMOVAL 1/8" = 1'-0"



OWNER: KHOSROW MEHRANY ADDRESS: 64 MARIPOSA AVE. LOS GATOS, CA 95030 PHONE: 408.603.6366 EMAIL: KHOSROW@GMAIL.COM

Revision No. $\land \\ \land$

Date

SIGNATURES

Written dimensions on these drawings shall have precedence over scaled dimensions. Drawings shall not be scaled. Contractors shall verify, and be

responsible for, all dimensions and conditions shown by these drawings. Shop details must be submitted to this office for approval before proceeding with fabrications. The drawings and their design content are the sole property Safaei Design Group and may not be reused or reproduced in any manner without our express written consent.

Job Title 420 Escuela Ave.

Job Address 420 Escuela Ave, Mountain view, CA

Date 05.30.2023

Issued For TREE REMOVAL PERMIT

Job No. 401

Drawn By: Author

Checked By:


Checker

Scale 1/8" = 1'-0"

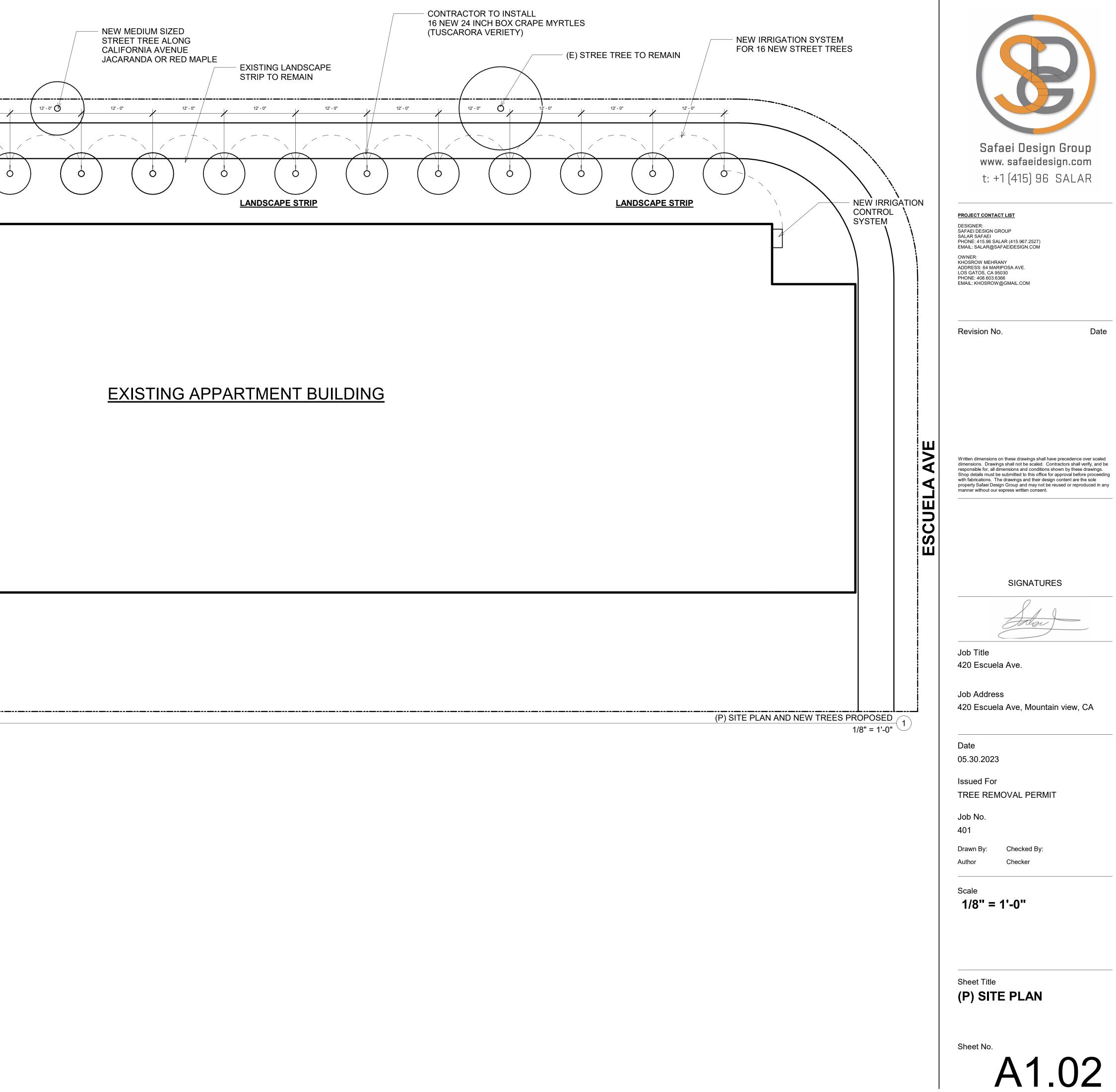
Sheet Title SITE PLAN




CALIFRONIA ST

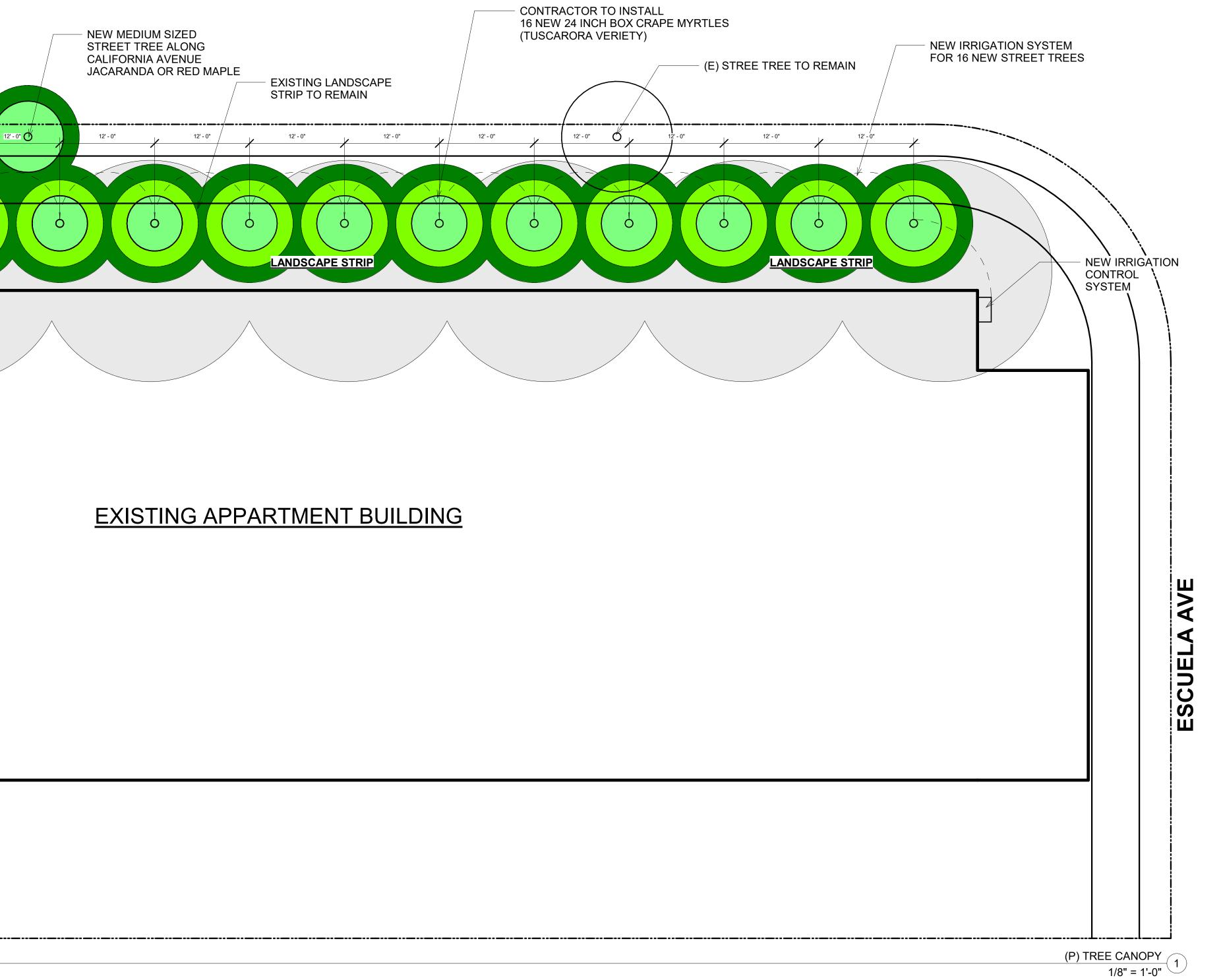


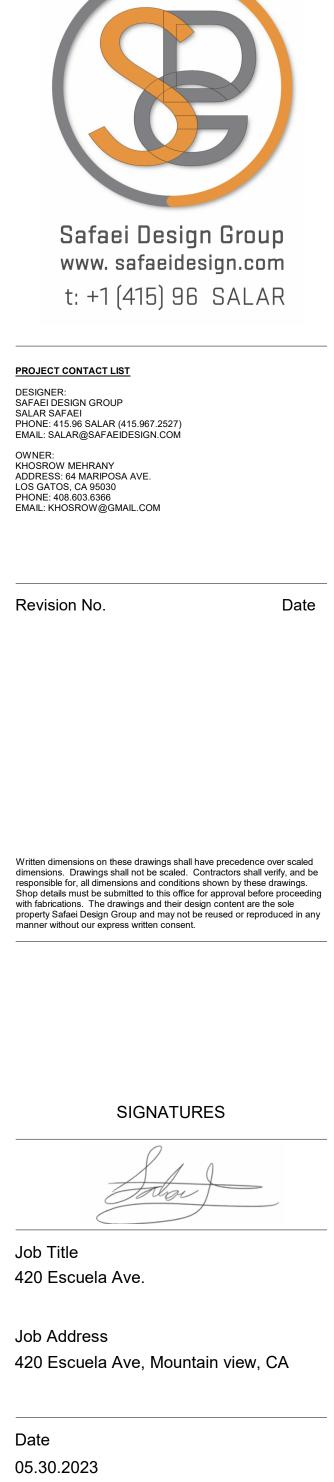
CONTRACTOR TO PLANT 16 NEW CREPE MYRTLE 24" BOX 16 NEW 24 INCH BOX CRAPE MYRTLES (TUSCARORA VERIETY)



CALIFRONIA ST







Issued For TREE REMOVAL PERMIT

Job No. 401

Drawn By: Author


Checked By: Checker

Scale 1/8" = 1'-0"

Sheet Title Unnamed



Pollution Prevention — It's Part of the Plan



Materials storage & spill cleanup

Non-hazardous materials management

- ✓ Sand, dirt, and similar materials must be stored at least 10 feet from catch basins, and covered with a tarp during wet weather or when rain is forecast.
- ✓ Use (but don't overuse) reclaimed water for dust control as needed.
- ✓ Sweep streets and other paved areas daily. Do not wash down streets or work areas with water!
- ✓ Recycle all asphalt, concrete, and aggregate base material from demolition activities.
- ✓ Check dumpsters regularly for leaks and to make sure they don't overflow. Repair or replace leaking dumpsters promptly.

Hazardous materials management

- ✓ Label all hazardous materials and hazardous wastes (such as pesticides, paints, thinners, solvents, fuel, oil, and antifreeze) in accordance with city, state, and federal regulations.
- ✓ Store hazardous materials and wastes in secondary containment and cover them during wet weather.
- ✓ Follow manufacturer's application instructions for hazardous materials and be careful not to use more than necessary. Do not apply chemicals outdoors when rain is forecast within 24 hours.
- ✓ Be sure to arrange for appropriate disposal of all hazardous wastes.

Spill prevention and control

- ✓ Keep a stockpile of spill cleanup materials (rags, absorbents, etc.) available at the construction site at all times.
- ✓ When spills or leaks occur, contain them immediately and be particularly careful to prevent leaks and spills from reaching the gutter, street, or storm drain. Never wash spilled material into a gutter, street, storm drain, or creek!
- ✓ Report any hazardous materials spills immediately! Dial 911 or your local emergency response number.

Make sure your crews and subs do the job right!

Runoff from streets and other paved areas is a major source of pollution in San Francisco Bay. Construction activities can directly affect the health of the Bay unless contractors and crews plan ahead to keep dirt, debris, and other construction waste away from storm drains and local creeks. Following these guidelines will ensure your compliance with local ordinance requirements.

Vehicle and equipment maintenance & cleaning

- ✓ Inspect vehicles and equipment for leaks frequently. Use drip pans to catch leaks until repairs are made; repair leaks promptly.
- ✓ Fuel and maintain vehicles on site only in a bermed area or over a drip pan that is big enough to prevent runoff.
- ✓ If you must clean vehicles or equipment on site, clean with water only in a bermed area that will not allow rinsewater to run into gutters, streets, storm drains, or creeks.
- ✓ Do not clean vehicles or equipment on-site using soaps, solvents, degreasers, steam cleaning equipment, etc.

Earthwork & contaminated soils

- off the site.



- ✓ If you suspect contamination (from site history, discoloration, odor, texture, abandoned underground tanks or pipes, or buried debris), call your local fire department for help in determining what testing should be done.

Storm drain polluters may be liable for fines of up to \$10,000 per day!



A S M A A Bay Area Stormwater Management Agencies Association (BASMAA) 1-888-BAYWISE

✓ Keep excavated soil on the site where it is least likely to collect in the street. Transfer to dump trucks should take place on the site, not in the street.

✓ Use hay bales, silt fences, or other control measures to minimize the flow of silt

- ✓ Avoid scheduling earth moving activities during the rainy season if possible. If grading activities during wet weather are allowed in your permit, be sure to implement all control measures necessary to prevent erosion.
- Mature vegetation is the best form of erosion control. Minimize disturbance to existing vegetation whenever possible.
- If you disturb a slope during construction, prevent erosion by securing the soil with erosion control fabric, or seed with fastgrowing grasses as soon as possible. Place hay bales down-slope until soil is secure.

Manage disposal of contaminated soil according to Fire Department instructions

Dewatering operations

✓ Reuse water for dust control, irrigation, or another on-site purpose to the greatest extent possible.

✓ Be sure to call your city's storm drain



inspector before discharging water to a street, gutter, or storm drain. Filtration or diversion through a basin, tank, or sediment trap may be required.

✓ In areas of known contamination, testing is required prior to reuse or discharge of groundwater. Consult with the city inspector to determine what testing to do and to interpret results. Contaminated groundwater must be treated or hauled off-site for proper disposal.

Saw cutting

- ✓ Always completely cover or barricade storm drain inlets when saw cutting. Use filter fabric, hay bales, sand bags, or fine gravel dams to keep slurry out of the storm drain system.
- ✓ Shovel, absorb, or vacuum saw-cut slurry and pick up all waste as soon as you are finished in one location or at the end of each work day (whichever is sooner!).
- ✓ If saw cut slurry enters a catch basin, clean it up immediately.

Paving/asphalt work



- ✓ Do not pave during wet weather or when rain is forecast.
- ✓ Always cover storm drain inlets and manholes when paving or applying seal coat, tack coat, slurry seal, or fog seal.
- ✓ Place drip pans or absorbent material under paving equipment when not in use.
- Protect gutters, ditches, and drainage courses with hay bales, sand bags, or earthen berms.

✓ Do not sweep or wash down excess sand from sand sealing into gutters, storm drains, or creeks. Collect sand and return it to the stockpile, or dispose of it as trash.

Do not use water to wash down fresh asphalt concrete pavement.



Concrete, grout, and mortar storage & waste disposal

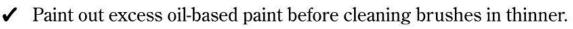
- ✓ Be sure to store concrete, grout, and mortar under cover and away from drainage areas. These materials must never reach a storm drain.
- ✓ Wash out concrete equipment/trucks off-site or designate an on-site area for washing where water will flow onto dirt or into a temporary pit in a dirt area. Let the water seep into the soil and dispose of hardened concrete with trash.



- ✓ Divert water from washing exposed aggregate concrete to a dirt area where it will not run into a gutter, street, or storm drain.
- If a suitable dirt area is not available. collect the wash water and remove it for appropriate disposal off site.

Painting

- ✓ Never rinse paint brushes or materials in a gutter or street!
- ✓ Paint out excess water-based paint before rinsing brushes, rollers, or containers in a sink. If you can't use a sink, direct wash water to a dirt area and spade it in.



✓ Filter paint thinners and solvents for reuse whenever possible. Dispose of oil-based paint sludge and unusable thinner as hazardous waste.



Safaei Design Group www. safaeidesign.com t: +1 (415) 96 SALAR

PROJECT CONTACT LIST DESIGNER: SAFAEI DESIGN GROUP SALAR SAFAEI PHONE: 415.96 SALAR (415.967.2527) EMAIL: SALAR@SAFAEIDESIGN.C KHOSROW MEHRANY

ADDRESS: 64 MARIPOSA AVE. LOS GATOS, CA 95030 PHONE: 408.603.6366 EMAIL: KHOSROW@GMAIL.COM

Revision No.

SIGNATURES

Written dimensions on these drawings shall have precedence over scale

vith fabrications. The drawings and their design content are the sole property Safaei Design Group and may not be reused or reproduced in any manner without our express written consent.

limensions. Drawings shall not be scaled. Contractors shall verify, and be responsible for, all dimensions and conditions shown by these drawings. Shop details must be submitted to this office for approval before proceedi

Job Title 420 Escuela Ave.

Job Address 420 Escuela Ave, Mountain view, CA

Date 05.30.2023

Issued For TREE REMOVAL PERMIT

Job No. 401

Drawn By: Author

Checked By: Checker

Scale

Sheet Title **BEST MANAGEMENT** PRACTICES

