

Rent Stabilization Division Activity Report Fiscal Year 2023-24

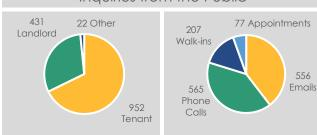
(July through December 2023)

Community Outreach and Education

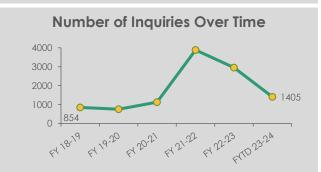
Information Requests and Inquiries*

1,405

Inquiries from the Public



16% Spanish Language Inquiries





Community Outreach



6 Workshops

50 participants 4 bilingual workshops

24 Office Hours

26 participants joined virtually

43 Outreach Events

1,764 community members reached

Education and Information



Documents & Resources

- Website Pages
- Informational **Documents**
- 31 Fillable Forms
 - MV Voice Ads



Mailings

Mass Mailings Targeted Mailings

- Postcards and Flyers
- Newsletters
- - 667 Mailings

- Landlord Letters
 - Tenant Letters ENG, SPA, CHI, RUS
- 2,352 Mailings

Email **Updates**

- Committee **Updates**
- Workshops
- Community **Updates**
- Subscribers 980

Languages Provided:

English= ENG

Spanish = SPA

Chinese=CHI

Russian= RUS

CSFRA Properties

Fully Covered Properties



676 Properties

12,720 Units

Partially Covered Properties



12 Properties

1,673 Units



Fully covered properties have rent increase restrictions and eviction protections. Partially covered properties only have eviction protections.

Properties Registered (2023 Cycle)

Rental Housing Fees Paid (2023 Cycle)



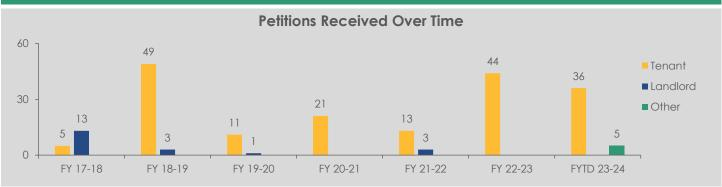
88%



95%

Rent Adjustment Petitions

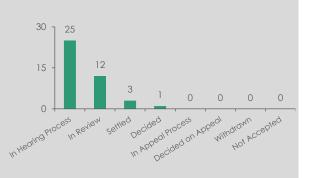
Petitions Received by the City (CSFRA)



Current Fiscal Year Petitions by Type



Current Fiscal Year Petition Status



Mediations and Conciliations**

The Mountain View Mediation Program assists the Rent Stabilization Program by providing free mediation and conciliation services to landlords and tenants in Mountain View. These services help people come together to talk about and potentially solve their disputes in a controlled environment with the help of trained volunteer mediators. They help to resolve issues for rental properties in Mountain View, reducing the number of petitions filed with the City.

46

Mediations and Conciliations

39 of 46

Resolved (6 Pending)

Housing Help Center (HHC)

Housing Help Center for Landlords

5 Clinics held

8Landlords Helped

Top 3 reasons for attending the HHC

- 1 Allowed Rent Increases
- **2** Property Registration
- **3** Eviction Protections

Housing Help Center for Tenants

12 Clinics held **78**Tenants Helped

Top 3 reasons for attending the HHC

- 1 Rent assistance
- 2 Affordable Housing/BMR
- 3 Legal assistance



46%

Require assistance in a language other than English (n=78 of 78)



57%

Heard about services via the community (n=78 of 78)



47%

Have 3 or more people in household (n=78 of 78)



<\$54k

Majority (84%) live on an average annual household income of less than \$54k (n=62 of 78)

Community Partner Referrals***



10

Households received rental assistance through CSA



\$5,600

Average rental assistance received through CSA (n=10)



56

Tenants received free legal advice through CLSEPA



82%

Of those that received legal advice had received a termination notice



13

Households
received legal
representation
allowing them to
remain in their
home

Eviction Prevention

Required Noticing



52Banked Rent Increase Notices



647
Termination
Notices

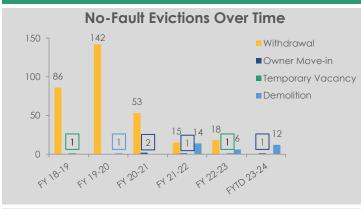


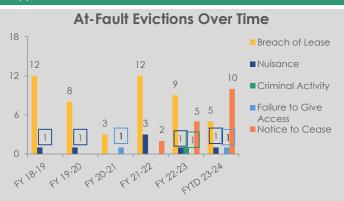
Tenant Buyout Notices



Additional Occupant Notices

Just Cause Eviction Submittals (as Received by the City)





Failure to Pay Rent Notices Over Time 1500 1000 500 R1929 R1920 R12021 R1222 R1222 R1222 R1222 R1222 R1222 R1222 R1222 R12222 R122222 R12222 R12222 R12222 R12222 R12222 R12222 R12222 R12222 R122222 R12222 R12222 R12222 R12222 R12222 R12222 R12222 R12222 R122222 R12222 R12222 R12222 R12222 R12222 R12222 R12222 R12222 R1222



383
Unique Households
Received
Failure to Pay Rent
Notices (FYTD)

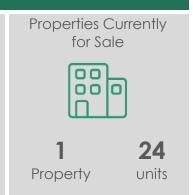
Tenant Relocation Assistance (Calendar Year)

		Properties in	Units	Households that
		Redevelopment	Affected	Received Assistance
(0) (1	2018	5	126	143
	2019	5	297	60
	2020	1	4	53
4 (0)	2021	0	0	29
• Ш	2022	0	0	4
	2023	0	0	1

Property Sales for Fully Covered Units







Mobile Homes

Mobile Home Coverage



6Mobile Home Parks

1,130

Mobile Homes

293

837

Rented Mobile Homes

Owner-Occupied Mobile Homes

The Mobile Home Rent Stabilization Ordinance (MHRSO) provides rent stabilization for both mobile home owners who rent spaces and mobile home tenants who rent mobile homes. It also provides eviction protections for mobile home tenants.

Parks Registered (2023 Cycle)





100%



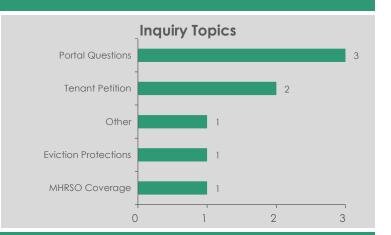
100%

Information Requests and Inquiries*









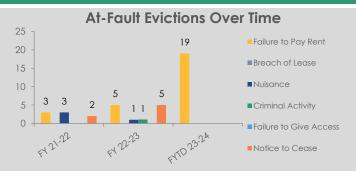
Rent Adjustment Petitions (MHRSO)

	Tenant/Home Owner Petitions		Park Owner		Other Petition Types			
	Unlawful Rent	Habitability/ Housing Services	Undue Hardship	MNOI	Capital Improvements	Joint	Exemption	Compliance
FY 21-22	0	0	0	0	0	0	0	0
FY 22-23	1	0	0	0	0	0	0	0
FY 23-24	0	0	0	0	0	0	0	0

Just Cause Eviction Submittals (as Received by the City)

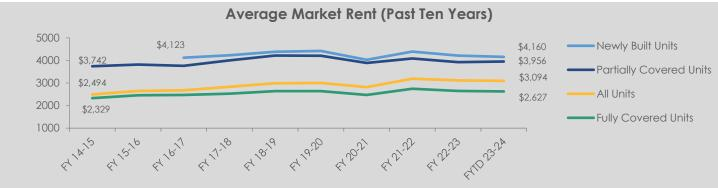
No-Fault Evictions Over Time

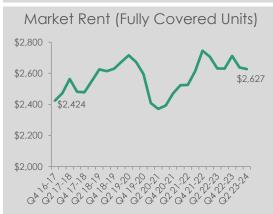
	Withdrawal	Owner Move-In	Temporary Vacancy	Demolition
FY 21-22	0	0	0	0
FY 22-23	0	0	0	0
FYTD 23-24	0	0	0	0

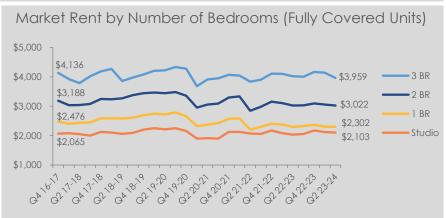


Market Conditions

Average Market Rent****

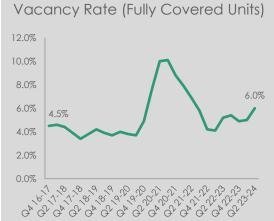


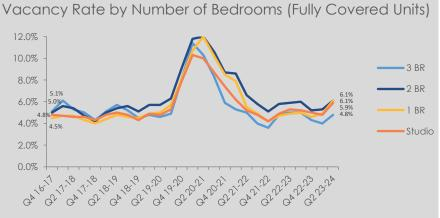




Vacancy Rates*****







*Project Sentinel and City of Mountain View Rent Stabilization Division, December 2023; **Mountain View Mediation Program, December 2023; ***Community Services Agency and Community Legal Services in East Palo Alto, December 2023; **** CoStar, December 2023; Disclaimer: Vacancy Rate data is for informational purposes only and not intended to be used as a benchmark for suspension of the CSFRA. See Section 1718 of the CSFRA for details; ***** CoStar, December 2023 Average Asking Rent (market rent rate).

METHODOLOGY

The Quarterly Status Report compiles data from a variety of sources. Data unrelated to the CoStar databases was obtained by staff through use of internal record keeping and databases, and in partnership with external consultants and vendors, including Associated Right of Way Services (ARWS), Project Sentinel, the Community Services Agency of Mountain View and Los Altos, and Community Legal Services of East Palo Alto (CLSEPA). Cases reported by CLSEPA are counted when case is closed. The Community Outreach data includes events and participants from the Housing Help Centers. Data gathered from CoStar utilizes as regimented and consistent search terms within the database as possible in an effort to adhere to the specifics of the CSFRA.

Please note, CoStar does not gather data for Mobile Home Parks. Future data specific to Mobile Home Parks will be available through the Rent Stabilization Division's registration database. Furthermore, as more properties register with the Division, staff anticipates being able to pull detailed data from the system for both Community Stabilization and Fair Rent Act (CSFRA) and Mobile Home Rent Stabilization Ordinance (MHRSO) covered units.

The data provided by CoStar and used in the Rent Stabilization Program Quarterly Report was obtained as follows:

- Vacancy Rate Data and Average Asking Rent Data (Average Market Rent): The search criteria included multi-family properties with three or more units built before 1995; multi-family properties with three or more units built from 1995 through 2016; multi-family properties with three or more units built after 2016; and all multi-family properties with three or more units using the *Properties* database. These four data points illustrate the average vacancy rate and average asking rent trends of vacant units for the total market, including units fully covered by the CSFRA (first occupancy before 1995), units partially covered by the CSFRA (first occupancy from 1995 through 2015), newly built units not covered by the CSFRA (first occupancy after December 23, 2016) and all units within Mountain View.
- Multi-Family Property Sales for Units Built Before 1995: The search criteria for Multi-Family Property Sales for
 Units Built Before 1995 included multi-family apartment properties with three or more units that sold from 2013
 through 2023 within Mountain View using the Sales Comp database. Non-Arm's Length Sales, in which there is a
 relationship between the buyer and the seller of the property, were excluded.
- Properties Currently for Sale: The search criteria for Properties Currently for Sale included multi-family apartment
 properties built before 1995 with three or more units currently for sale within Mountain View using the For Sale
 database.